

# **Falkirk Equality Summary** (Modern Apprenticeship and Employability Fund) 2021/22

Supplementary Local Authority level data to complement SDS' MA and EF Official Statistics publications.



### What is included within this report?

This report provides a breakdown of equality information by local authority for Modern Apprenticeship (MA) and Employability Fund (EF) starts in 2021/22. This report is produced annually and is designed to supplement the MA and EF Official Statistics publications. This is the final edition that will include EF starts as the Employability Fund ceased in March 2022.

### **Impact of Covid-19**

Throughout 2021/22, the Covid-19 pandemic continued to affect the way MAs and the EF were delivered. The end of year figures were 25,401 MA starts and 7,754 EF starts. **Useful Links** 

MA Official Statistics 2021/22: <u>https://www.skillsdevelopmentscotland.co.uk/media/49237/modern-</u> <u>apprenticeship-statistics-quarter-4-2021-22.pdf</u>

EF Official Statistics 2021/22: <u>https://www.skillsdevelopmentscotland.co.uk/media/49236/employability-fund-</u> statistics-quarter-4-2021-22.pdf

In your area: <u>https://www.skillsdevelopmentscotland.co.uk/local-national-work/</u>

### Any comments or suggestions regarding the content of this report are welcome and can be emailed to: user feedback@sds.co.uk

# Contents

- Page 3 Modern Apprenticeship (MA) Gender
- Page 4 MA Gender and Framework
- Page 5 MA Disability
- Page 6 MA Ethnicity
- Page 7 MA Care Experienced
- Page 8 Employability Fund (EF) Gender
- Page 9 EF Disability
- Page 10 EF Ethnicity
- Page 11 EF Care Experienced

**Page 12 -** Notes (These pages include information on how data is collected and reported. SDS recommends that this is read prior to any further analysis to ensure the figures are interpreted correctly)

### Skills Development Scotland **Falkirk Equality Summary 2021/22** Context Modern Apprenticeship (MA) Starts by Gender in Falkirk 35.0% Starts by Age Band and Gender **Gender** • Female • Male of MA starts in Falkirk in 2021/22 were female. 254 208 38.8% 135 127 111 Female 35.0% of MA starts in Scotland 71 in 2021/22 were female. 16-19 20-24 25+ Starts by SCQF Level and Gender 38.5% **Gender** • Female • Male of the 16-24 working 459 population in Falkirk were female. 261 49.0% of the 16-24 working 130 population in Scotland 56 were female.

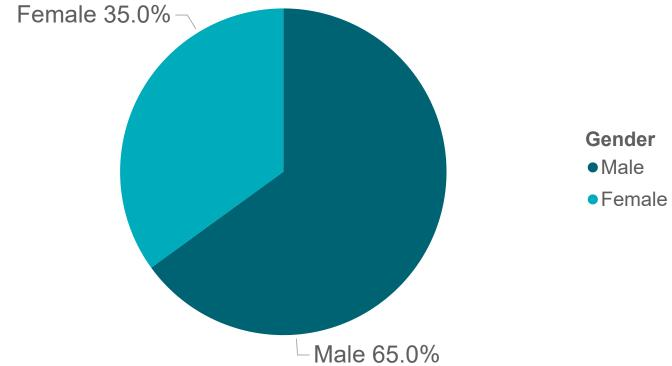
VQ 3/ SCQF 6+

SCQF 5

3

In 2021/22, there were 906 MA starts in Falkirk. This equates to 3.6% of the total MA starts (25,401).

42.9% of these starts were over 25, compared to 42.2% of all MA starts in Scotland.



79.5% of MA starts were training at SCQF Level 6 or above, compared to 79.3% of all MA starts in Scotland.

#### Skills Development **Scotland**

# Falkirk Equality Summary 2021/22

### Context

## 10.8%

of MAs undertaking a STEM framework in Falkirk were female, compared to

### 10.8%

for all female starts in Scotland.

# Frameworks with the highest number of starts in Falkirk by Gender

Top 5 Frameworks	Female
Social Services and Healthcare	61
Social Services (Children and Young People)	58
Business & Administration	34
Hospitality	16
Dental Nursing	15

### 89.2%

of MAs undertaking a STEM framework in Falkirk were male, compared to

# 89.2%

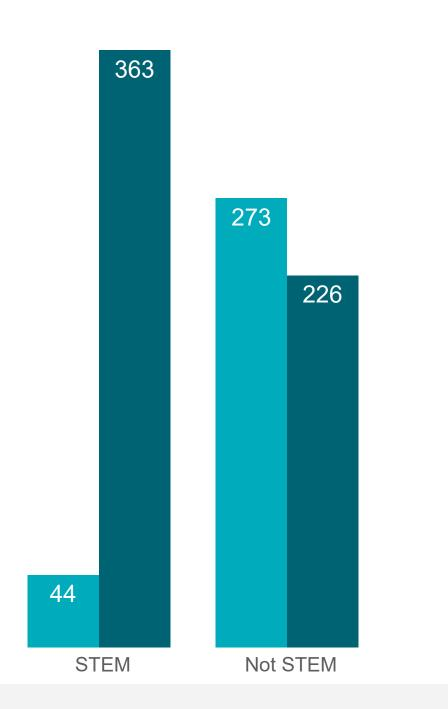
for all male starts in Scotland.

Top 5 Frameworks	Male
Freight Logistics	114
Construction: Building	48
Construction: Technical	47
Engineering	44
Construction: Civil Engineering	42

# 4

### Volumes of MA starts by STEM Status and Gender in Falkirk

 $\textbf{Gender} \bullet \textsf{Female} \bullet \textsf{Male}$ 

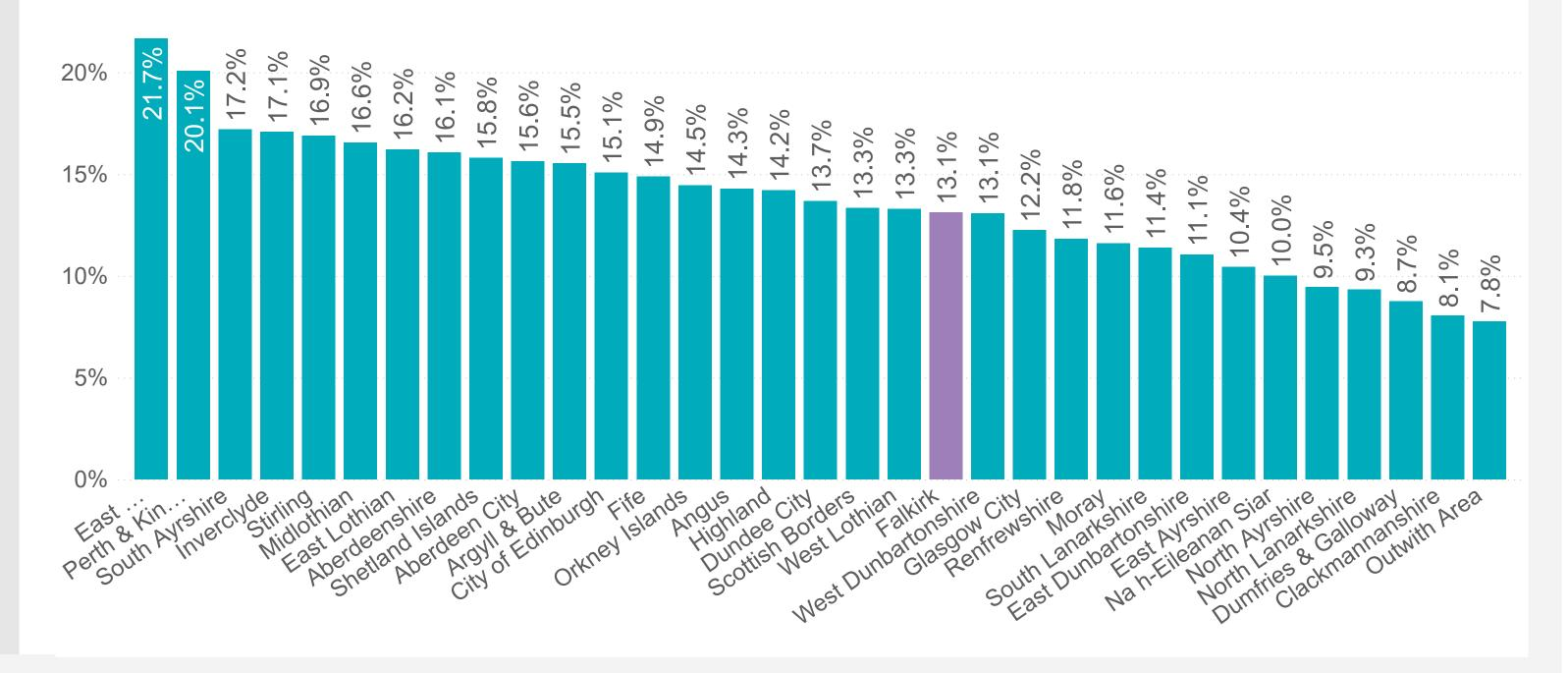


### Context

Skills Development Scotland

### Modern Apprenticeship Starts by Disability in Falkirk

In 2021/22, 13.1% of MA starts who reside in Falkirk self-identified as having an impairment, health condition or learning difficulty (I/HC/LD), compared to 13.3% of all MA starts.



### 13.1%

of MA starts in Falkirk in 2021/22 self-identified as disabled.

13.3%

of MA starts in Scotland in 2021/22 self-identified as disabled.

### Context

Skills

Development Scotland

### 2.1%

of all MA starts in Falkirk in 2021/22 self-identified as being from a Mixed or Multiple; Asian, Asian Scottish or Asian British; African; Caribbean or Black; or Other Ethnic Group.

### 3.1%

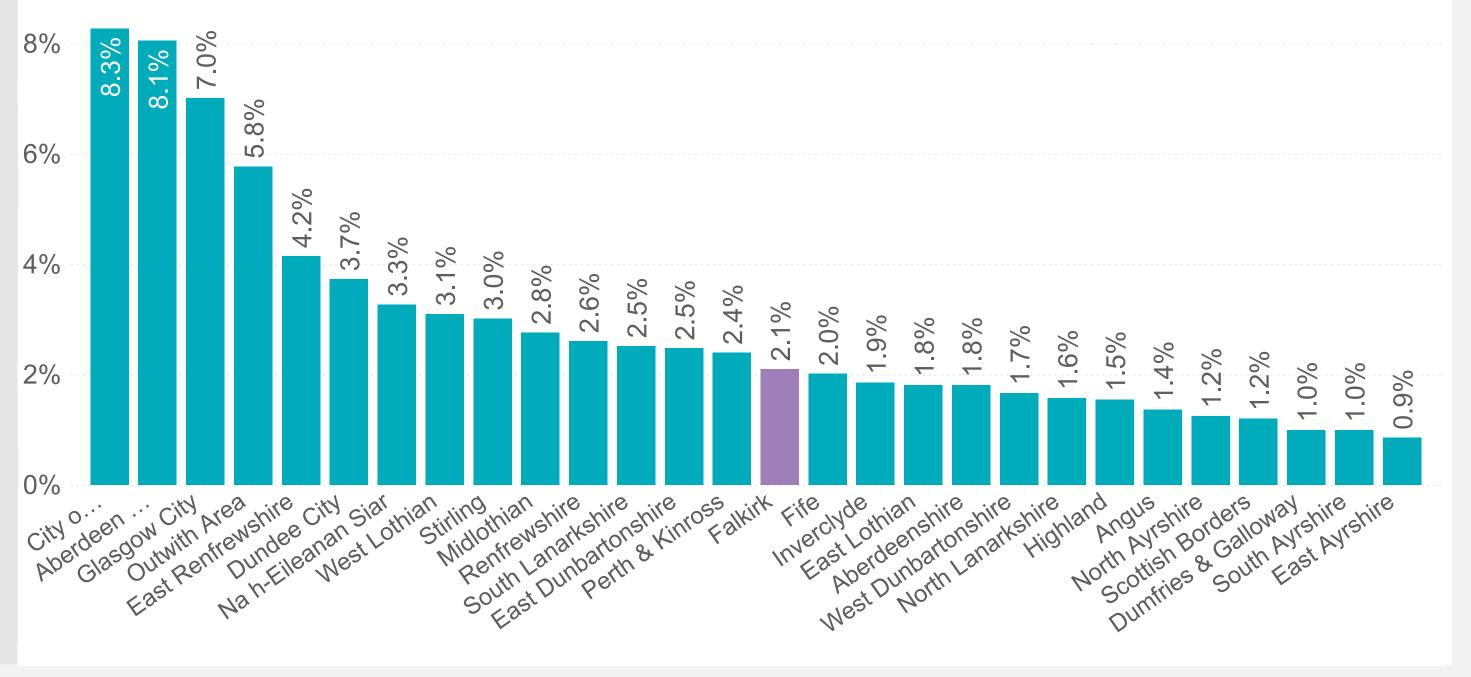
of all MA starts in Scotland in 2021/22 self-identified as being from a Mixed or Multiple; Asian; African; Caribbean or Black; or Other Ethnic group.

# 5.3%

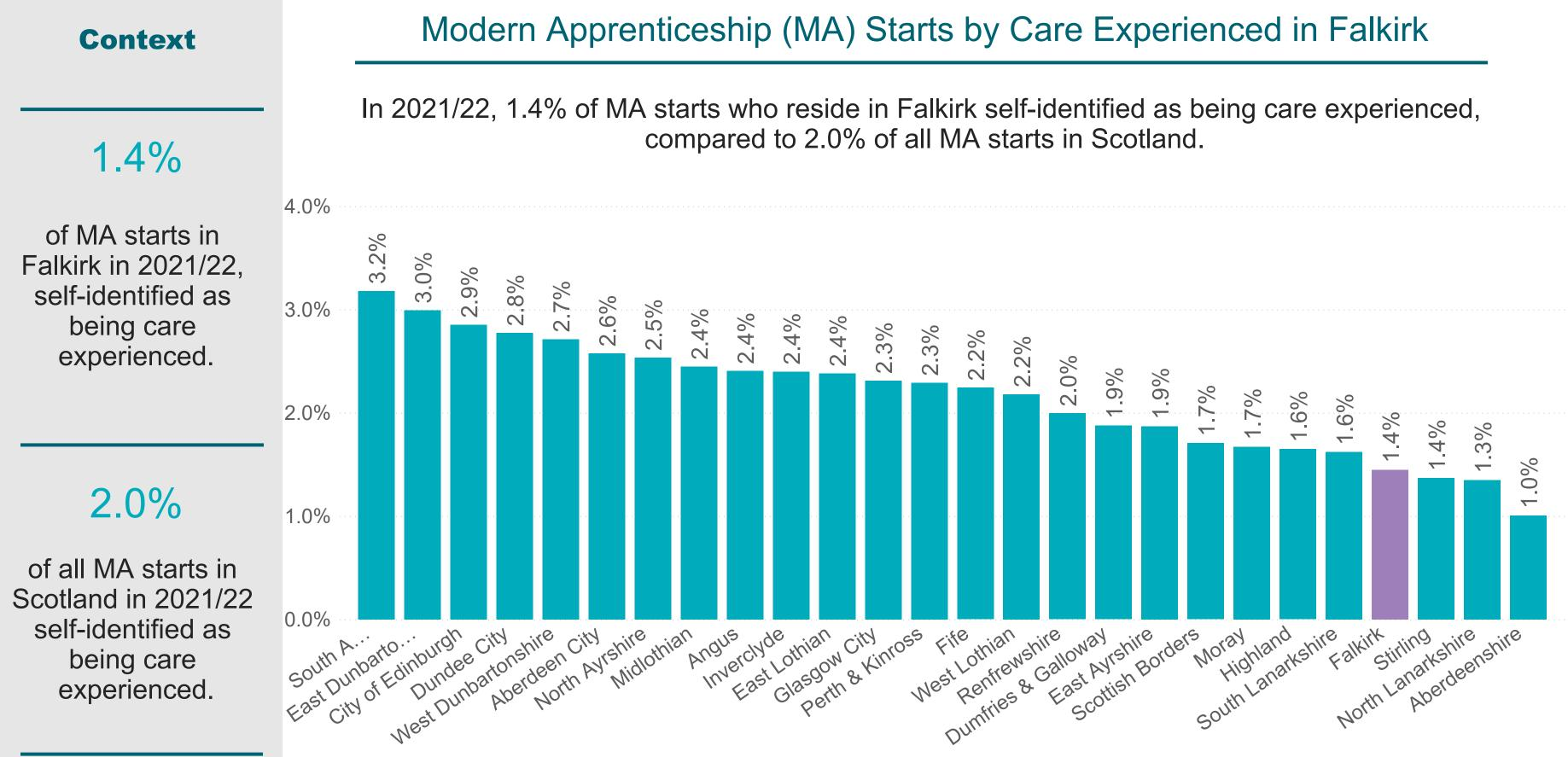
of the 16-24 population in Scotland self-identify as being from a Mixed or Multiple; Asian, Asian Scottish or Asian British; African; Caribbean or Black; or Other Ethnic Group.

### Modern Apprenticeship (MA) Starts by Ethnicity in Falkirk

In 2021/22, 2.1% of MA starts who reside in Falkirk self-identified being from a Mixed or Multiple; Asian; African; Caribbean or Black; or Other Ethnic Group, compared to 3.1% of all MA starts.



Skills Development Scotland



#### Skills Development **Scotland**

## Falkirk Equality Summary 2021/22

### Context

## 32.1%

of EF starts in Falkirk in 2021/22 were female.

**32.9%** of EF starts in Scotland in 2021/22 were female.

# 38.5%

of the 16-24 working population in Falkirk were female.

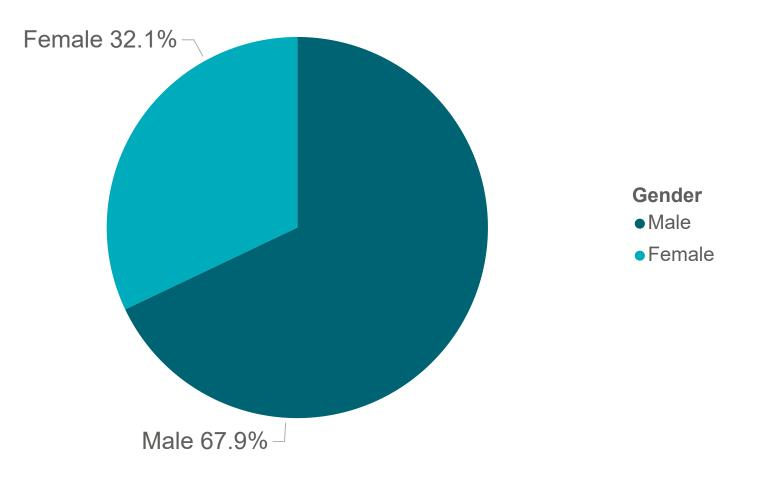
# 49.0%

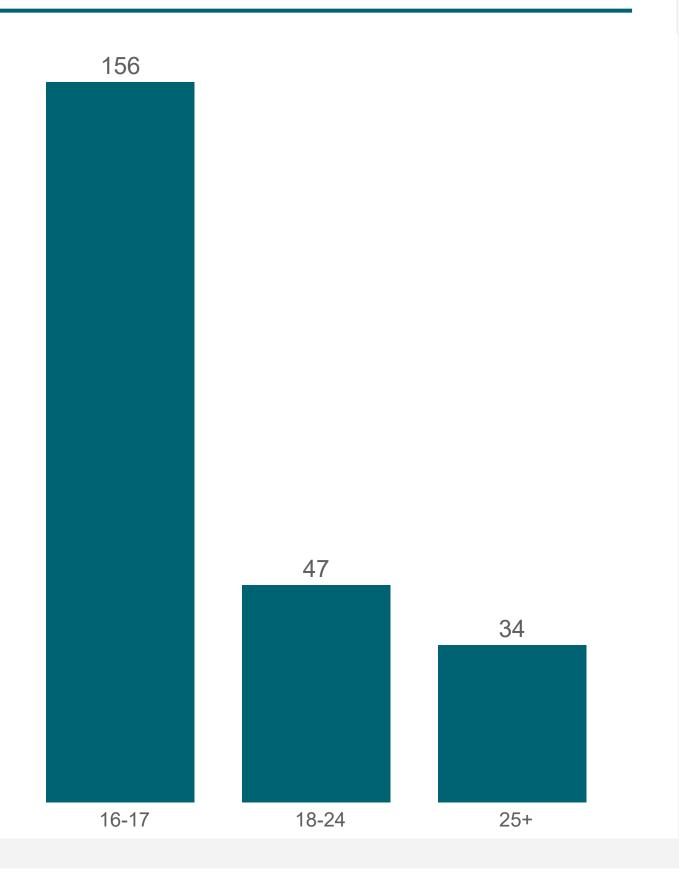
of the 16-24 working population in Scotland were female.

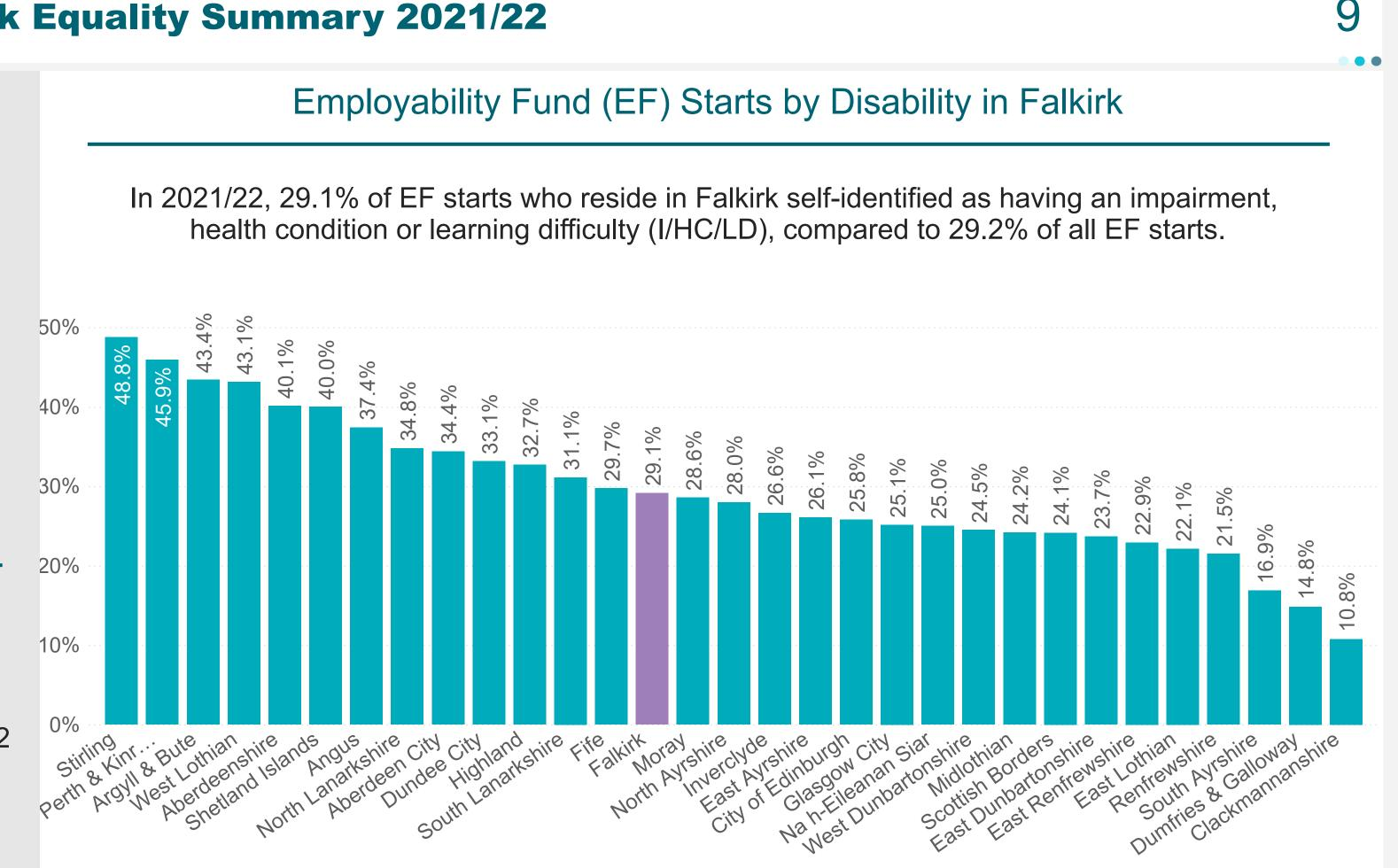
### Employability Fund (EF) Starts by Gender in Falkirk

In 2021/22, there were 237 EF starts in Falkirk. This equates to 3.1% of the total EF starts (7,754).

14.3% of these starts were over 25, compared to 27.5% of all EF starts in Scotland.







Context

Skills Development Scotland



29.2%

of EF starts in Scotland in 2021/22 self-identified as disabled.

#### Skills Development **Scotland**

### Falkirk Equality Summary 2021/22

### Context

## 2.6%

of all EF starts in Falkirk in 2021/22 self-identified as being from a Mixed or Multiple; Asian, Asian Scottish or Asian British; African; Caribbean or Black; or Other Ethnic Group.

### 4.7%

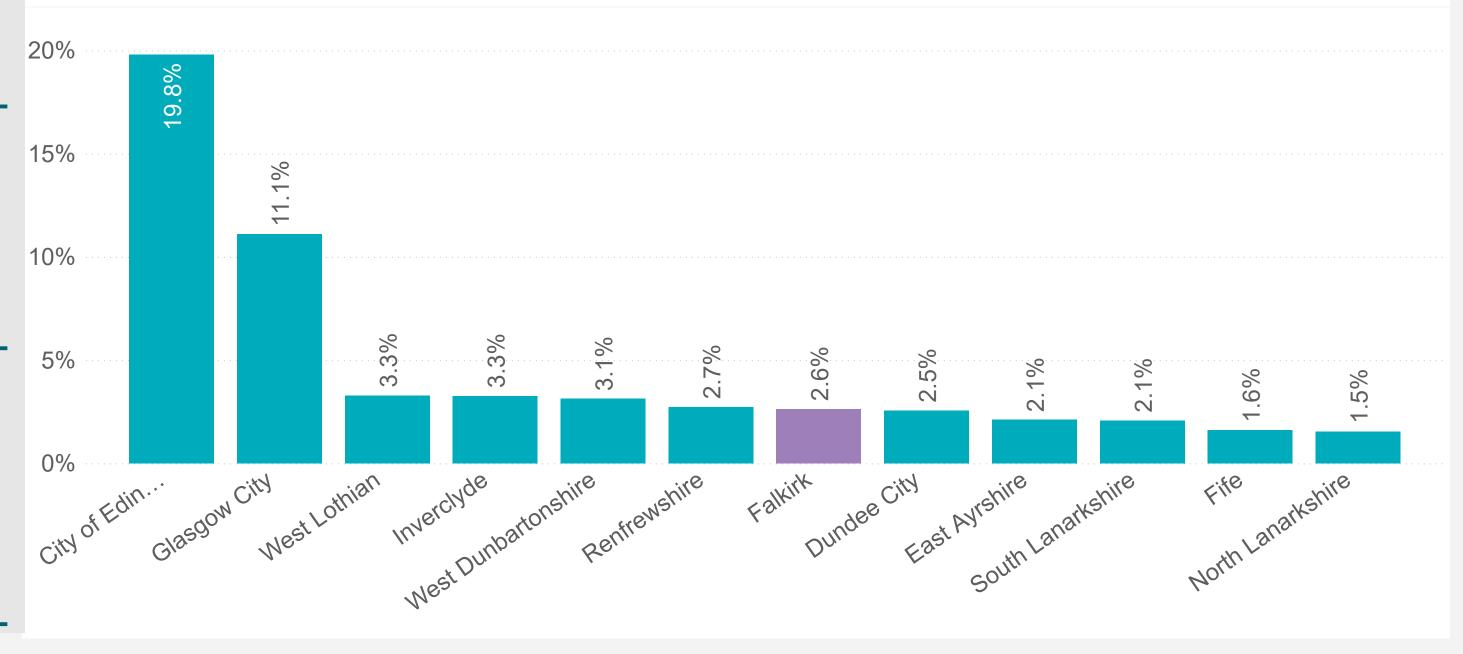
of all EF starts in Scotland in 2021/22 self-identified as being from a Mixed or Multiple; Asian; African; Caribbean or Black; or Other Ethnic group.

## 5.3%

of the 16-24 population in Scotland self-identify as being from a Mixed or Multiple; Asian, Asian Scottish or Asian British; African; Caribbean or Black; or Other Ethnic Group.

### Employability Fund (EF) Starts by Ethnicity in Falkirk

In 2021/22, 2.6% of EF starts who reside in Falkirk self-identified being from a Mixed or Multiple; Asian; African; Caribbean or Black; or Other Ethnic Group, compared to 4.7% of all EF starts.





### Context

Skills Development Scotland

### Employability Fund (EF) Starts by Care Experienced in Falkirk

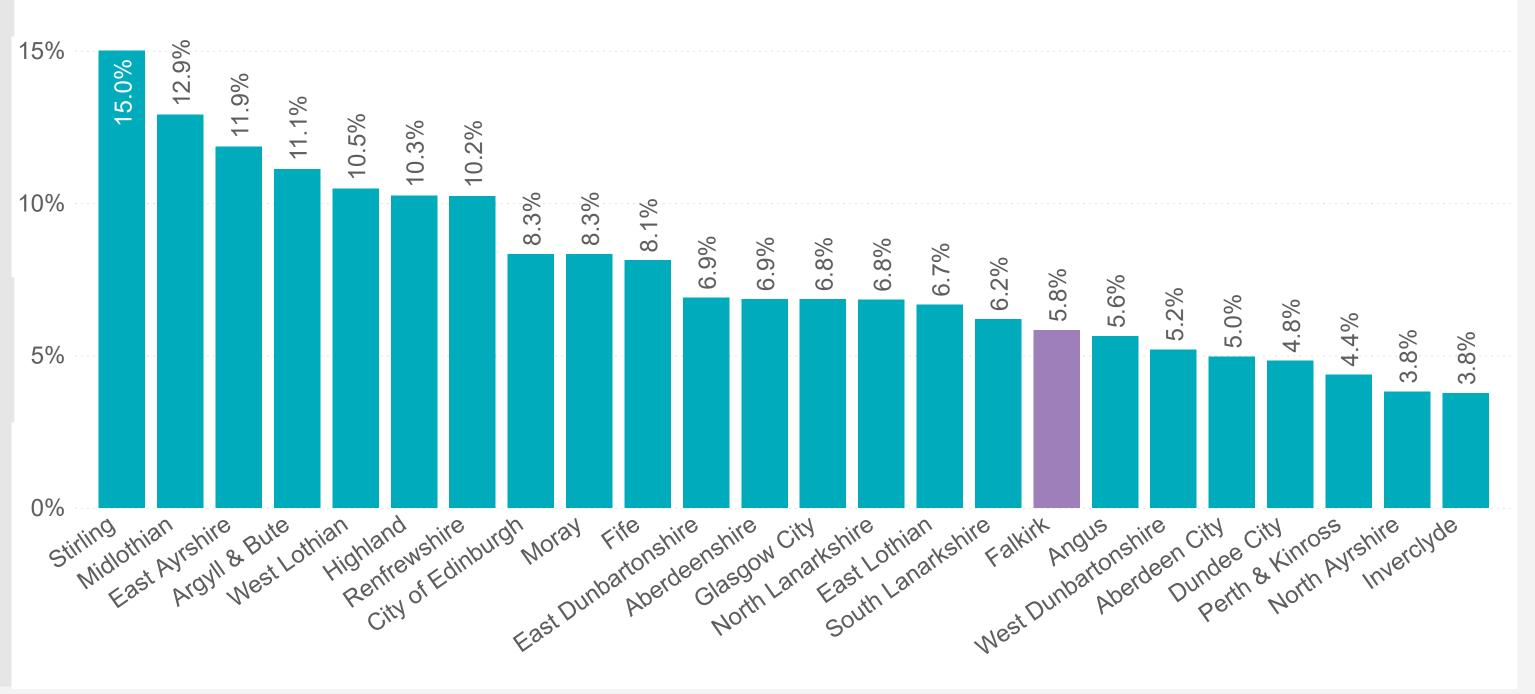
In 2021/22, 5.8% of EF starts who reside in Falkirk self-identified as being care experienced, compared to 7.0% of all EF starts in Scotland.

### 5.8%

of all EF starts in Falkirk in 2021/22, self-identified as being care experienced.

### 7.0%

of all EF starts in Scotland in 2021/22 self-identified as being care experienced.



### **Notes for Readers**

Percentages	Percentages in this report may not sum to 100% due
Local Authorities	Local authority breakdown is based on trainee's hom
Disclosure Control	Disclosure control has been applied where figures are identified through differencing (marked with an aster enable apprentices to record their gender in the most the responses of those individuals who chose to record another way'. To see the totals when these are includ disclosure control some local authorities will therefor
Comparison Figures	Please note that age 16-24 population comparisons a small sample sizes.
Gender	Gender comparison figures are from the Annual Pope (16-24) January 2021-December 2021. Levels have been collapsed to avoid disclosure of sm The 'Frameworks with the Highest Number of Starts' highest number of starts in the local authority by ger frameworks due to disclosure control.

12

e to rounding.

ne address.

are less than 5 or where such small numbers can be erisk \*). To maintain utility while ensuring that we ost appropriate way for them, we have removed cord their gender as 'prefer not to say or 'in ded please see our Supplementary Tables. Due to ore not be displayed in graphs.

are not reliable across all local authorities due to

oulation Survey (APS) - Employment rate females

mall numbers.

' tables display the top 5 frameworks with the ender. Some local authorities may display less

#### Skills Development Scotland Notes for Readers

Disability	The figures quoted in this report are in response to our dist the wording recommended by Advance HE (formerly Equations consultation with disability partners, modern apprentices, to Disability rates are calculated as the number of starts self-it learning difficulty in 2021/22 as a percentage of the total st to say'. Some local authority rates may be based on small number
Ethnicity	Ethnicity rates are calculated as the number of starts self-ic percentage of the total starts, excluding those who selecte Some local authority rates may be based on small number Ethnicity Rate for Scotland comes from the Annual Populat
Care Experienced	Care Experienced rates are calculated as the number of sta 2021/22 as a percentage of the total starts, excluding thos Some local authority rates may be based on small number

# 13

sability monitoring question. This is aligned to ality Challenge Unit, ECU) after extensive training providers and employers.

identifying an impairment, health condition or starts, excluding those who selected 'prefer not

rs.

dentifying an ethnic group in 2021/22 as a ed 'prefer not to say'.

rs.

```
tion Survey - % of ethnic minority (16-19, 20-24).
```

arts self-identifying as care experienced in se who selected 'prefer not to say'. rs.