

Regional Skills Assessment Tayside

October 2023



Regional Skills Assessments

First launched in 2014, the purpose of the Regional Skills Assessments (RSAs) is to provide a robust evidence base to support partners in strategic skills investment planning. Skills Development Scotland (SDS) has worked with key partners and stakeholders in the production of RSAs to ensure an inclusive approach to their development, dissemination and utilisation.

RSAs include the use of published data sets. Inevitably, when using published data there is a time lag, but the data contained is the most up-to-date available at the time of writing. We have also included a link to the Data Matrix, which is frequently updated.

RSAs also include forecast data that has been commissioned through Oxford Economics. The Technical Note¹ provides full detail on the caveats that must be applied when using forecast data, but broadly, it should be noted that:

- Forecasts are based on what we know now and include past and present trends projected into the future.
- The more disaggregated they become, especially at smaller geographical units, the less reliable they are likely to be.
- Their value is in identifying likely directions of travel rather than predicting exact figures.
- The forecasts do not account for national or regional activities, initiatives or investments that are planned.

Industries and occupations used in the RSAs are defined by standard industrial classifications (SIC) and standard occupational classifications (SOC). The Office for National Statistics have useful SIC² and SOC³ hierarchy tools that can be used to understand the classifications in more detail.

This RSA report is for Tayside, which covers the Angus, Dundee City, and Perth and Kinross local authorities.

The RSAs are part of a suite of Labour Market Insight publications by SDS. Other products in the suite include:



Economy, People and Skills provides succinct and up-to-date evidence on Scotland's economy, business and people. It is updated monthly.



<u>Sectoral Skills Assessments</u> provide updated Labour Market Insight for the key sectors across Scotland. It is updated annually.



The **<u>Data Matrix</u>** is an interactive tool, offering data from a variety of sources in a visually engaging format. It is updated frequently.

Links to the Data Matrix are included throughout the report to indicate where Local Authority data is available. Also, 'RSA Summary Infographics' for local authorities are available through the Data Matrix. The Data Matrix also contains additional data for the region, including data on employment, unemployment, and economic inactivity rates from the Annual Population Survey. These are available on pages 13,14 and 19 of the Data Matrix.

Alongside the suite of Labour Market Insight publications, SDS also produces a wide range of reports such as statistics on the Apprenticeship Family and the Annual Participation measure for 16-19 year olds. Further information can be found on the <u>Publications and Statistics</u> section of the SDS corporate website.

For any further information or queries on the RSAs or any of our other products, please contact: RSA@sds.co.uk

We value user feedback on the Regional Skills Assessments.

If you would like to provide feedback on the RSAs please do so here.



Join us to get the latest insight and find out more about Regional Skills Assessments

Tayside will be covered in the Tayside and Fife RSA Webinar. Sign up here

10 am – 11 am on Thursday 14th December

You can also sign up for our webinars covering other <u>regions</u> and key <u>sectors</u> in Scotland.

The Context for Scotland's Labour Market

Within the last 10 years, the economy has faced disruption due to events such as the pandemic, Brexit, the war in Ukraine, and the cost of living crisis. In addition to these events, megatrends around demography, technology, and the environment have continued to shape Scotland's economy and labour market.

This section provides an overview of five key drivers of the Scottish labour market, highlighting that an agile and responsive skills system is vital to respond to the challenges and opportunities that exist in the economy, to support and attract inward investment, to increase productivity and to tackle inequality and deprivation.



The Economy

Scotland and the UK have been hard hit by rising inflation, tight monetary policy, and subdued economic performance. The impact of the war on Ukraine, increased energy prices, and a tight labour market have resulted in inflation reaching a 40-year high in 2022. At the time of writing, inflation has started to fall, but at a slower pace than previously anticipated. By the end of 2023, the Bank of England expect inflation to be 4.9%, falling to within the 2% target by Q2 of 2025.1

Interest rates have increased to combat rising inflation, and rates are likely to remain higher for longer than expected as inflation proves challenging to address. This has weighed on economic growth and the outlook for Scotland and the UK remains uncertain, with downside risks.

Forecasts predict Scotland² and the UK³ will see weak economic growth between 2023 and 2026.3 International growth is also expected to be weak by historical standards, with global growth of 3% forecast for both 2023 and 2024.4 However, the success of Scotland's economy is not solely based on GDP. There has been growing commentary on the need to evaluate the economy on measures other than GDP growth, such as how the economy serves society and sustains the environment. The Scottish Government's National Strategy for Economic Transformation (NSET) noted a commitment to a 'Wellbeing Economy' - 'a society that is thriving across economic, social and environmental dimensions'.5

Skills Shortages and Skills Gaps



The Employer Skills Survey 2022 (ESS) provides insight on skills supply, skills gaps and training across Scotland and the UK. The published findings are timely; however, they do not capture the very recent cooling of the labour market that has taken place during 2023. The ESS shows:

- Supply challenges have worsened across Scotland and the UK, and vacancies have become harder to fill.
- There has been a sizeable rise in skills shortages, 10% of establishments in Scotland reported a Skills Shortage Vacancy (up from 6% in 2017).
- Skills gaps have decreased slightly in Scotland, 15% of establishments reported a skills gap (-1 pp) while 4.8% of employees in Scotland were not fully proficient, which was the lowest level recorded.
- Training activity has decreased across Scotland, access to training offered by employers was at the lowest recorded level since the survey began in 2011.



Technology and Automation

Technology and automation have been major disruptors and drivers of the Scottish labour market and economy over the past few decades. Ongoing advances and technological change are expected to continue to have a great impact on the global economy, particularly with the prominence of Artificial Intelligence. 6 This will shape consumer behaviour, modify commercial models, and drive innovations in ways of living, working and learning.

While Artificial Intelligence is expected to result in changes to the world of work, many jobs are expected to evolve rather than disappear. However, around a third of jobs may see a large share of their tasks being automated and changed. The technological revolution has highlighted the importance of uniquely human meta-skills around selfmanagement, social intelligence and innovation.8

As well as risks to certain jobs, technology may also create new jobs and enhance existing roles to support smarter and more agile ways of working. However, employers are already reporting digital skills gaps in the workforce.9 The Digital Economy Skills Action Plan aims to address the digital economy skills challenge through upskilling and reskilling, to help realise the potential of Scotland's digital economy. 10

SDS is exploring the potential labour market impact of Automation and Artificial Intelligence through new research. The findings from the research will be published at the beginning of 2024 and will include breakdowns of the risk of automation by gender, income and occupation.

The Context for Scotland's Labour Market



Climate Change

The Climate Emergency has been recognised by governments across the world, with the Scottish Government being one of the first to do so in 2019. Recognising the gravity of the situation, the Scottish Government has set a target to achieve a net zero carbon economy by 2045.¹

Growing recognition of the importance of protecting the environment will have a significant impact on the labour market. Changes in legislation and consumer behaviour will mean growing demand in some areas and a fall in others. Demand for green jobs (and green skills) is expected to increase rapidly as a result of policy and legislative drivers, and consumer choice.²

Scotland's skills requirements for the Climate Emergency are set out in the <u>Climate Emergency Skills Action Plan</u>. It outlined the need for action to ensure that current and future skills investment in support of net zero is strongly evidence based.³

The CESAP Pathfinder is a direct response to this, led by Skills Development Scotland (SDS) in collaboration with the Scottish Funding Council (SFC) and forms part of the Shared Outcomes Framework. The CESAP Pathfinder advances the evidence base used to identify current and future skills demand, establishes a baseline of green skills provision and identifies nine opportunities for action needed across the skills system. A suite of reports to share insights, intelligence and lessons learned is due to be published in Autumn 2023.



Demographic Change

Scotland's population is ageing. By 2045, the number of people of pensionable age in Scotland is expected to increase, while the working-age population is projected to decline, and migration is expected to be the only source of population gain in Scotland.⁴ Demographic change could contribute to a tighter labour market in the future, and increase pressure on the demand for public services and the funds available from tax and National Insurance to provide them.

Whilst it was initially thought that Brexit would lead to falling levels of migration, the Office for National Statistics estimated that net migration to the UK hit a record high in 2022.⁵ Migration has been driven by non-EU citizens, while more EU citizens left than arrived in the UK. Migration from outside of the EU has been driven by a number of factors, including humanitarian schemes such as those available to Ukrainians; higher levels of migration for study; and people coming to the UK for work. Changes to migration policy and the UK's points-based migration system could further impact migration flows.

With populations ageing, the global economy is likely to see more people working for longer due to increases in the state pension age.⁶ Advances in medicine and technological innovations are expected to enhance the health of the older population, which in turn will likely change working habits and preferences. As a result, some targeted upskilling and reskilling may be required to enhance older workers' experience and knowledge to enable the transition into new and growing careers.⁷



Scotland's Census 2022 8

Scotland's population was estimated to be 5,436,600 in March 2022, which marks the highest population ever recorded by Scotland's Census. The Scottish population increased by 2.7% since the previous census. This growth rate was slower than the period between 2001 – 2011 (increase of 4.6%).

Although Scotland's population increased over the past ten years, this growth was largely driven by migration, as the number of deaths exceeded the number of births. Without migration, Scotland's population would have declined by around 49,800.

There are now more older people in Scotland than ever before. The number of people aged 65 and over increased by 22.5% between 2011 and 2021, while the population aged 0-14 and 15-64 decreased by 2.5% and 1.1% respectively.

Local authority data shows a mixed picture of population change in Tayside. Perth and Kinross saw a 2.8% increase in population, while the population in Angus declined by 1.4% between 2011 and 2022. The population in Dundee City remained around the same as the previous census. In 2022, there was a higher proportion of people aged 65 and over in both Perth and Kinross and Angus compared to Scotland, accounting for 24.7% and 25.1% respectively.

The Context for Scotland's Labour Market and Regional Insight



Inclusive Growth and Equality

Across Scotland, significant economic inequalities exist, especially for disadvantaged groups. For example, more women than men earned less than the Real Living Wage in 2022¹, the disability employment gap ² remained high (29.6 percentage points) in 2023, meaning people with a disability are less likely to be employed, and in the same year, the employment rate gap for the ethnic minority population compared with the white population was 9.2 percentage points.³

The Scottish Government's commitment to fairness and greater equality is reiterated in the National Strategy for Economic Transformation (NSET). One of the strategy's key ambitions is creating a fairer society – 'Ensuring that work pays for everyone through better wages and fair work, reducing poverty and improving life chances'.⁴

A 'Fairer and More Equal Society' is also one of the five programmes of action outlined in the NSET. This programme of action looks to 'reorient our economy towards wellbeing and fair work' with key aims including higher rates of employment and wage growth, and reducing poverty.⁵

The Scottish Government's targets are set against the challenging backdrop of the cost of living crisis and the pandemic, affecting groups already impacted by inequality the most: low-income households, young people, disabled people, and people from ethnic minority backgrounds. ⁶ Research from the Joseph Rowntree Foundation found that eight in ten single parents, large families and low-income households in Scotland had to go without one or more essentials (such as food or heating) in spring 2023.⁷



Regional Insight⁸

Regional partners are working to refresh the <u>Regional Economic Strategy</u> (RES). The Tay Cities Region Deal is supported on skills through the Skills Advisory Board and the £20 million Skills and Employability programme within the deal. Partners are continuing to advance the projects that sit with the Skills and Employability Programme.

The first phase projects are the Life science, Biotech/MedTech and AgriTech project that aims to fill skills needs in this sector by increasing training placements, developing new training and certification opportunities to produce a more diverse workforce. The Hospitality project is set to raise the perception of the industry through a career pathways approach to attract, retain and upskill the current and potential workforce. The Digital project hopes to tackle inequality and introduce diversity into the digital skills pipeline by delivering intermediate/advanced and professional skills. The SME project has ambitions of utilising the combined resources of colleges, universities and business support agencies to enhance support for SMEs.

Clean Growth is a key pillar of the ambitions of the Tay Cities Region. Clean Growth in the Tay Cities Region has a special focus on; Sustainable Mobility, Green Agri-tech, Clean Energy, Circular Economy and Data and Digital Solutions. A key component of the region's ambition is ensuring that sufficient skills are available to support growth plans and ambitions

of businesses who provide Clean Growth products.

Scottish Enterprise in partnership with Skills
Development Scotland and the Tay Cities Local
Authorities with Ekosgen as a consultant are
developing insight and recommendations into the
skills needs across the Tay Region

The Skills Advisory Board has also identified areas for collaboration across the region, such as Health and Social Care and Green skills whilst looking to anchor institutions around Community Wealth Building. The health academy has been a success in Dundee and the board are looking to expand the offer to Perth and Angus.

The forecasts used in this RSA are policy and investment neutral. This means the figures present a baseline outlook that takes into account historical trends and external economic conditions, but do not reflect investment or policy that is unconfirmed or at planning/development stage. For example, the figures presented in this report do not reflect significant levels of investment expected in the region such as:

- International Barley Hub;
- · Advanced Plant Growth Centre; and
- · Eden campus.

The forecasts should be used in conjunction with other sources, and readers are encouraged to overlay the forecasts with their own local knowledge.

Economic Performance¹



Tayside forecast GVA in 2023: £10,260m

Tayside generates 6.9% of Scotland's output. This share of GVA ranks the region in the second highest quartile of RSA regions for GVA contribution to the Scottish economy.

The highest value industries in 2023 were forecast to be:

Manufacturing

£1,294m

Real Estate Activities *

£1,155m

Human Health and Social Work Activities

£977m



Electricity, Gas, Steam and Air Conditioning

£928m



Mid-term forecast average annual growth (2023-2026)

Tayside: 1.5%

Scotland: 1.7%

Long-term forecast average annual growth (2026-2033)

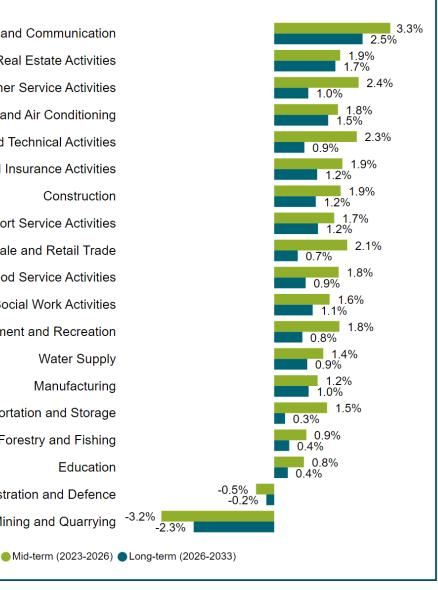
Tayside: 1.0%

Scotland: 1.1%

Forecast Average Annual GVA Change by Industry (%), Tayside

Mining and Quarrying

Information and Communication Real Estate Activities Other Service Activities Electricity, Gas, Steam and Air Conditioning Professional, Scientific and Technical Activities Financial and Insurance Activities Construction Administrative and Support Service Activities Wholesale and Retail Trade Accommodation and Food Service Activities Human Health and Social Work Activities Arts, Entertainment and Recreation Water Supply Manufacturing Transportation and Storage Agriculture, Forestry and Fishing Education Public Administration and Defence





Productivity¹

In this report, we have used Oxford Economics' measure of productivity, which is calculated by dividing total regional GVA by total regional employment (measured by jobs). Please note, there are different ways of calculating productivity, and the pandemic has created new challenges in how productivity is accurately measured. Caution is needed when interpreting productivity data presented in this report, and it must be considered in the context of other data and insight.

Productivity in **Tayside** was forecast to be £51,400 in 2023. In comparison, the Scottish average was forecast to be £52,600.



Mid-term Productivity

From 2023 and 2026, productivity in Tayside is forecast to grow by 1.0% on average each year. Over the same period, the Scottish growth rate is forecast to be 1.0%.

Tayside forecast productivity in 2026: £53,000

Scotland forecast productivity in 2026: £54,100



Long-term Productivity

From 2026 and 2033, productivity in Tayside is forecast to grow by 1.1% on average each year. Over the same period, the Scottish growth rate is forecast to be 1.0%.

Tayside forecast productivity in 2033: £57,200

Scotland forecast productivity in 2033: £58,200

Productivity (2023)





Regional Employment¹



This accounts for **7.5%** of Scottish employment.

Over the last 10 years (2013-2023) employment in the region **grew** by **6.3%** (**11,600** people). In comparison, employment in Scotland increased by 4.0%.



Workforce Size 2026: 197,700 people

The workforce is forecast to **grow** by **1.6%** or **3,100** people between 2023 and 2026.

Compared to a Scotland-wide increase of **2.2%** or **57,000** people.

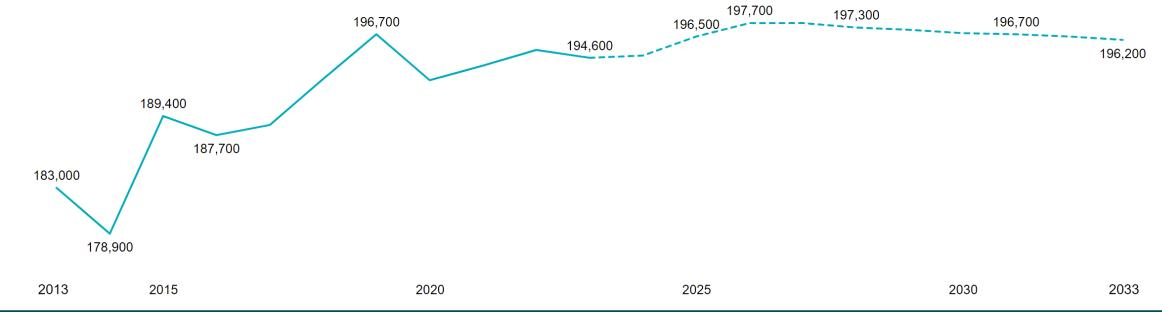


Workforce Size 2033: 196,200 people

The workforce is forecast to **decline** by **-0.8%** or **-1,500** people between 2026 and 2033.

Compared to a Scotland-wide increase of **0.9%** or **22,700** people.

Employment and forecast employment (2013-2033) (people), Tayside





For data on employment and forecast employment at local authority level please see page 32 of the Data Matrix.

Employment by Industry¹

Largest employing industries in 2023 (people):



Human Health and Social Work Activities 34.700



Wholesale and Retail Trade

25,900



Education

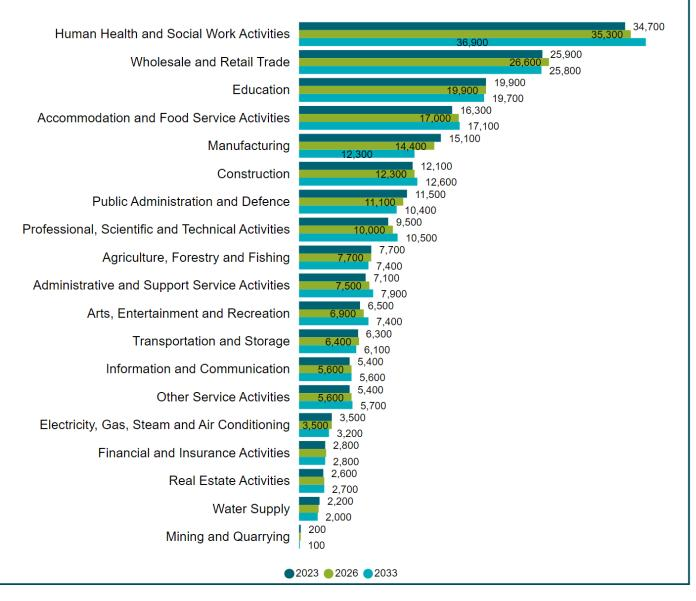
19,900

Between 2023 and 2026, employment in the region is forecast to grow, however industries will have varying performance. The greatest employment growth is forecast in Accommodation and Food Service Activities, with 700 more people by 2026. While Manufacturing is forecast to have the greatest employment contraction (-700 people) in the mid-term.

Between 2026 and 2033, employment in the region is forecast to decline. The greatest employment growth is forecast in Human Health and Social Work Activities, with 1,600 more people by 2033. While Manufacturing is forecast to have the greatest employment contraction (-2,100 people) in the long-term.

Figures may not sum due to rounding.

Employment by Industry, Tayside



Employment by Occupation¹

Largest employing occupation groups in 2023 (people):



Administrative Occupations

15,600



Caring Personal Service Occupations 14.900



Elementary Occupations: Clerical and Services 14,300

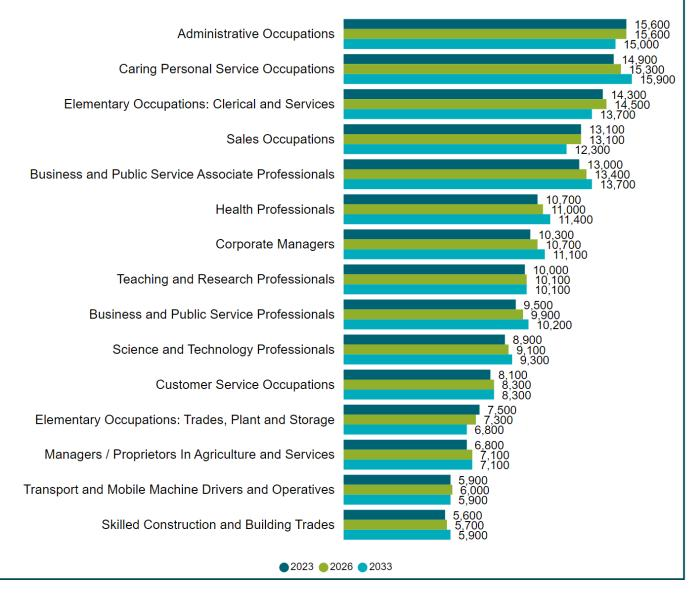
Between 2023 and 2026, the greatest growth is forecast to be in Corporate Managers (400 people). While Elementary Occupations: Trades, Plant and Storage is likely to experience the greatest contraction (-100 people).

Between 2026 and 2033, the greatest growth is forecast to be in Caring Personal Service Occupations (700 people). While Sales Occupations is likely to experience the greatest contraction (-800 people).

In 2023, 43.7% of employed people in the region were in 'higher-level' occupations, which was a lower percentage of the workforce than Scotland (47.9%). 'Mid-level' occupations accounted for 28.9% of the workforce, which was a higher percentage of the workforce than Scotland (28.8%). Around 27.4% of people were employed in 'lower-level' occupations, which was a higher percentage of the workforce than Scotland (23.3%).

Figures may not sum due to rounding.

Employment by Top 15 Occupations, Tayside





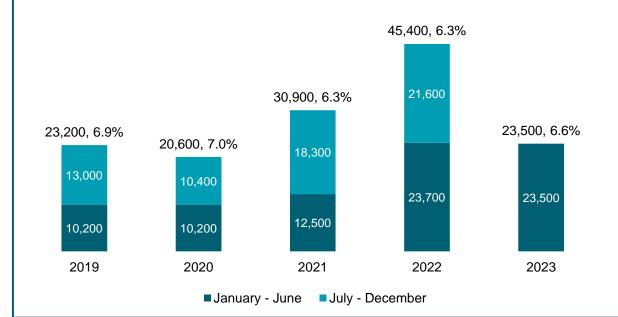
Job Postings in Tayside¹

Online job postings data provides a useful barometer for the health of the jobs market. It is important to note that the data does not capture all activity, so it should be considered as an estimate only.

In 2021, the number of job postings recovered from the pandemic and surpassed pre-pandemic levels. Postings peaked in 2022 at 45,400 and numbers for the first six months of 2023 indicate a sustained demand for workers in the region.

Job postings in Tayside accounted for 6.6% of Scotland's total job postings between January and June 2023.

Job postings 2019 – 2023 and share of Scotland's total, Tayside



Between January and June 2023, there were 23,500 job postings in Tayside, of which: The locations with the most jobs advertised were: Perth Dundee Kinross 6,800 postings 1,300 postings 10,200 postings The commonly requested skills and knowledge were: Management **Communications Customer Service** Sales The top job postings were: Care Workers and Home Carers 1.200 900 Nurses Other Administrative Occupations n.e.c. 800 Kitchen and Catering Assistants 800 Sales Related Occupations n.e.c. 700 Cleaners and Domestics 600 Customer Service Occupations n.e.c. 600 Van Drivers 500 **Engineering Technicians** 400 Sales and Retail Assistants 400 Figures may not sum due to rounding

Future Demand in the Mid-Term (2023-2026)1

Oxford Economics' forecasts should be used as guidance only on the overall trends based on current evidence - rather than definitive numbers. There are still a wide range of factors which may impact on the labour market. It is important to note that the forecasts do not account for national or regional activities, initiatives or investments such as those mentioned on page five, which are likely to influence the outlook presented. Users of the RSAs are encouraged to overlay the forecasts with their local knowledge.

In Tayside, the labour market forecast for the mid-term (2023-2026) suggests employment is expected to grow, and there could be opportunities created as a result of the need to replace workers leaving the labour market due to retirement and other reasons.

The mid-term forecast suggests there could be a total requirement for **23,200** people in **Tayside**. Between 2023 and 2026, replacement demand could create the need for **20,100** people, while **positive** expansion demand is forecast to result in **3,100 additional** workers.

In **Scotland**, there could be a total requirement for **335,600** people in the mid-term. Between 2023 and 2026, replacement demand could create the need for **278,600** people, while **positive** expansion demand is forecast to result in **57,000 additional** workers.

Figures may not sum due to rounding.











Expansion Demand

the number of people required as a result of economic growth or contraction.

Replacement Demand

the number of people required to replace workers leaving the labour market (i.e. retirement, move away, or change jobs).

Total Requirement

made up of expansion demand and replacement demand to show the total number of people required.

Tayside: 3,100 people Tayside: 20,100 people Tayside: 23,200 people

Scotland: 57,000 people Scotland: 278,600 people Scotland: 335,600 people

The total requirement by qualifications for **Tayside**:

SCQF 11-12	SCQF 7-10	SCQF 6	SCQF 5	SCQF 1-4	No qualifications
1,600	11,600	3,200	4,500	700	1,500
7%	50%	14%	20%	3%	7%

The total requirement by qualifications for **Scotland**:

SCQF 11-12	SCQF 7-10	SCQF 6	SCQF 5	SCQF 1-4	No qualifications
26,600	165,200	43,100	66,700	11,800	22,200
8%	49%	13%	20%	4%	7%



Future Demand in the Mid-Term (2023-2026) by Industry¹

By industry, the greatest number of people are forecast to be required in:



Wholesale and Retail Trade

4,700



Accommodation and Food Service Activities

3,200

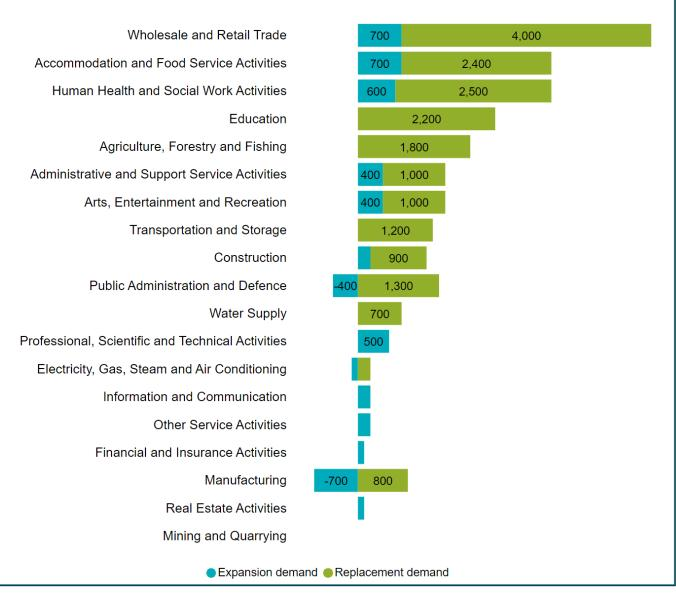


Human Health and Social Work Activities

3,200

Headline figures for each industry do not show how the composition of the industry is changing. Within industries there are changes to operating practices and consumer behaviours driven by automation, digitalisation and the transition to net zero. These shifts are not captured in the aggregated groups. We would encourage readers to bear this in mind when interpreting the data. For further sectoral evidence, please see our Sectoral Skills Assessments.

Forecast Total Requirement by Industry (2023-2026), Tayside



Figures may not sum due to rounding.



Future Demand in the Mid-Term (2023-2026) by Occupation¹

By occupation, the greatest number of people are forecast to be required in:



Sales Occupations

Figures may not sum due to rounding.



Elementary Occupations: Clerical and Services

2,300



Teaching and Research Professionals

2.300

As mentioned, there is forecast to be a total requirement for 23.200 people in the region over the mid-term. 'Higher-level' occupations are forecast to account for 46.1% of this total requirement, followed by 22.8% in 'mid-level' occupations and 31.1% in 'lower-level' occupations. Across Scotland, 50.1% of total requirement will be in 'higher-level' occupations, 23.2% in 'mid-level' occupations and 26.7% in 'lower-level' occupations.

Forecast Total Requirement by Occupation (2023-2026), Tayside

2.500

2,100

2,300

1,900

1,100

1,000

1.500

1,100

900

1,200

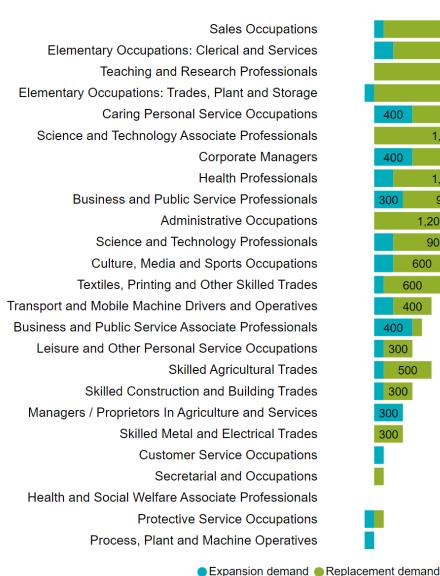
900

600

600

400

500





Future Demand in the Long-Term (2026-2033)¹

The long-term forecast is more changeable than the mid-term forecasts and could be influenced by a range of factors. It is important to note that the forecasts do not account for national or regional activities, initiatives or investments such as those mentioned on page five, which are likely to influence the long-term outlook presented. Oxford Economics' forecasts should be used as guidance on overall trends based on current evidence - rather than definitive numbers.

In Tayside, the labour market forecast for the long-term (2026-2033) suggests there could be a demand for people a result of the need to replace workers leaving the labour market due to retirement and other reasons, while overall employment is expected to decline.

Forecasts for the long-term suggest there could be a total requirement for **49,800** people in **Tayside**. Between 2026 and 2033, replacement demand could create the need for **51,300** people, while expansion demand is forecast to result in **-1,500** workers.

In **Scotland**, there could be a total requirement for **729,900** people in the long-term. Between 2026 and 2033, replacement demand could create the need for **707,200** people, while **positive** expansion demand is forecast to result in **22,700 additional** workers.

Figures may not sum due to rounding.











Expansion Demand

the number of people required as a result of economic growth or contraction.

Replacement Demand

the number of people required to replace workers leaving the labour market (i.e. retirement, move away, or change jobs).

Total Requirement

made up of expansion demand and replacement demand to show the total number of people required.

Tayside: -1,500 people Tayside: 51,300 people Tayside: 49,800 people

Scotland: 22,700 people Scotland: 707,200 people Scotland: 729,900 people

The total requirement by qualifications for **Tayside**:

SCQF 11-12	SCQF 7-10	SCQF 6	SCQF 5	SCQF 1-4	No qualifications
3,100	25,500	6,600	10,400	700	3,500
6%	51%	13%	21%	1%	7%

The total requirement by qualifications for **Scotland**:

SCQF 11-12	SCQF 7-10	SCQF 6	SCQF 5	SCQF 1-4	No qualifications
52,700	365,600	91,700	157,700	14,300	47,900
7%	50%	13%	22%	2%	7%



Future Demand in the Long-Term (2026-2033) by Industry¹

By industry, the greatest number of people are forecast to be required in:



Wholesale and Retail Trade

9,300



Human Health and Social Work Activities

8,500

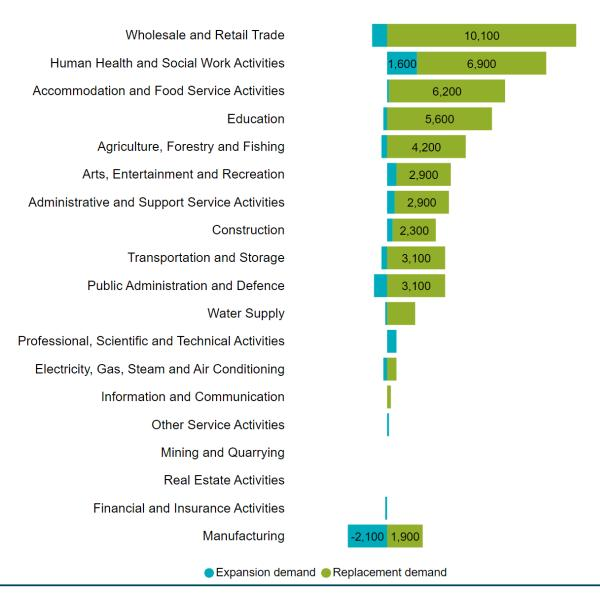


Accommodation and Food Service Activities

6,200

The mid-term forecast analysis indicated that some industries are experiencing a shift in their operational practices, and this trend is expected to continue in the long term.

Forecast Total Requirement by Industry (2026-2033), Tayside



Figures may not sum due to rounding.



Future Demand in the Long-Term (2026-2033) by Occupation¹

By occupation, the greatest number of people are forecast to be required in:



Teaching and Research Professionals





Sales Occupations

5,200



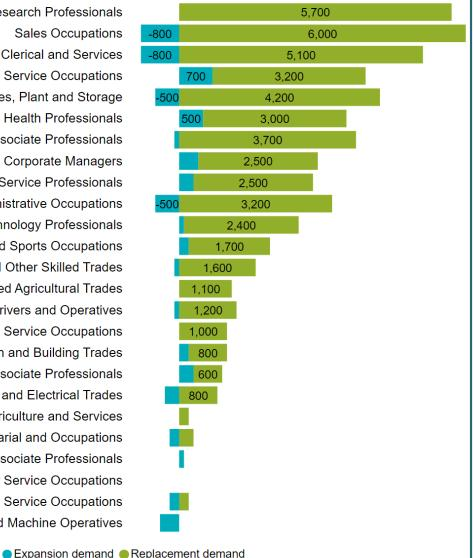
Elementary Occupations: Clerical and Services

4,300

There is forecast to be a total requirement for 49,800 people in the region over the long-term. 'Higher-level' occupations are forecast to account for 48.3% of this total requirement, followed by 23.7% in 'mid-level' occupations and 28.0% in 'lower-level' occupations. Across Scotland, 51.9% of total requirement will be in 'higher-level' occupations, 23.9% in 'mid-level' occupations and 24.2% in 'lower-level' occupations.

Forecast Total Requirement by Occupation (2026-2033), Tayside





Figures may not sum due to rounding.



References				
Page 2	RSA Technical Note (2023) Office for National Statistics UK Standard Industrial Classification (SIC) Hierarchy. Available online at: https://bit.ly/3eMy1V9 Office for National Statistics UK Standard Occupational Classification (SOC) Hierarchy. Available online at: https://bit.ly/3F3xQQ0			
Page 3	1. Bank of England (2023). Monetary Policy Report – August 2023. Available online at: https://www.bankofengland.co.uk/monetary-policy-report/2023/august-2023 2. Fraser of Allander Institute (2023). FAI Economic Commentary 2023 Q2. Available online at: https://www.bankofengland.co.uk/monetary-policy-report/2023/august-2023-q2/ 3. Bank of England (2023). Monetary Policy Report – August 2023. Available online at: https://www.bankofengland.co.uk/monetary-policy-report/2023/august-2023/augus			
Page 4	1. Scottish Government (2021) Energy strategy: position statement available online at: https://www.gov.scot/publications/scotlands-energy-strategy-position-statement/ 2. International Labour Office (2019). Skills for a Greener Future: a global view. Available online at: https://www.ibi.org/skills/pubs/WCMS_732214/langen/index.html 3. SDS (December 2020). Climate Emergency Skills Action Plan. Available online: https://www.skillsdevelopmentscotland.co.uk/media/47336/climate-emergency-skills-action-plan-2020-2025.pdf 4. National Records of Scotland (2023). Population Projections of Scotland (2020-based). Available online at: https://bit.ly/3KmLvUF 5. Office for National Statistics (2023). Long-term international migration, provisional: year ending December 2022. Available online at: https://bit.ly/sk/mLvUF 6. OECD (2019). OECD Employment Outlook, The Future of Work. Available online at: https://www.oecd-ilibrary.org/employment/oecd-employment-outlook-2019_9ee00155-en 7. PwC (2018). Workforce of the Future – the competing forces shaping 2030. Available online at: https://www.pwc.com/gx/en/services/people-organisation/publications/workforce-of-the-future.html 8. Scottish Government (2023). Scotland's Census 2022 - Rounded population estimates. Available online at: https://www.scotlandscensus.gov.uk/2022-results/scotland-s-census-2022-rounded			
Page 5	 Scottish Government (2022). Annual Survey of Hours and Earnings: 2022. Available online at: http://bitly.ws/PEn7 The difference between the employment rates of Equality Act disabled and not Equality Act disabled people. Annual Population Survey, accessed via NOMIS September 2023. Annual Population Survey, accessed via NOMIS September 2023. Scottish Government (2022). Scotland's National Strategy for Economic Transformation. Available online at: https://bitly.ws/TuMb Scottish Government (2020). Impacts of Covid 19 on Equality in Scotland. Available online here: https://www.gov.scot/publications/the-impacts-of-covid-19-on-equality-in-scotland/7 Joseph Rowntree Foundation (May 2023). 10 cold, hard facts. Available online: https://bitly.ws/Tuys Skills Development Scotland, Skills Planning and Sector Development Directorate. Insight from Regional Skills Planning Leads. 			
Pages 6 -10	1. SDS (2023). Oxford Economics Forecasts			
Page 11	1. Lightcast, August 2023			
Pages 12-17	1. SDS (2023). Oxford Economics Forecasts			



For further information or queries on the RSAs or any of our other products, please contact: RSA@sds.co.uk