

# Regional Skills Assessment Argyll and Bute Growth Deal

October 2023



#### **Regional Skills Assessments**

First launched in 2014, the purpose of the Regional Skills Assessments (RSAs) is to provide a robust evidence base to support partners in strategic skills investment planning. Skills Development Scotland (SDS) has worked with key partners and stakeholders in the production of RSAs to ensure an inclusive approach to their development, dissemination and utilisation.

RSAs include the use of published data sets. Inevitably, when using published data there is a time lag, but the data contained is the most up-to-date available at the time of writing. We have also included a link to the Data Matrix, which is frequently updated.

RSAs also include forecast data that has been commissioned through Oxford Economics. The Technical Note<sup>1</sup> provides full detail on the caveats that must be applied when using forecast data, but broadly, it should be noted that:

- Forecasts are based on what we know now and include past and present trends projected into the future.
- The more disaggregated they become, especially at smaller geographical units, the less reliable they are likely to be.
- Their value is in identifying likely directions of travel rather than predicting exact figures.
- The forecasts do not account for national or regional activities, initiatives or investments that are planned.

Industries and occupations used in the RSAs are defined by standard industrial classifications (SIC) and standard occupational classifications (SOC). The Office for National Statistics have useful SIC<sup>2</sup> and SOC<sup>3</sup> hierarchy tools that can be used to understand the classifications in more detail.

This RSA report is for Argyll and Bute Growth Deal, which covers the Argyll and Bute local authority. Throughout the RSA we refer to the region as Argyll and Bute.

The RSAs are part of a suite of Labour Market Insight publications by SDS. Other products in the suite include:



<u>Economy</u>, <u>People and Skills</u> provides succinct and up-to-date evidence on Scotland's economy, business and people. It is updated monthly.



<u>Sectoral Skills Assessments</u> provide updated Labour Market Insight for the key sectors across Scotland. It is updated annually.



The **<u>Data Matrix</u>** is an interactive tool, offering data from a variety of sources in a visually engaging format. It is updated frequently.

Links to the Data Matrix are included throughout the report to indicate where Local Authority data is available. Also, 'RSA Summary Infographics' for local authorities are available through the Data Matrix. The Data Matrix also contains additional data for the region, including data on employment, unemployment, and economic inactivity rates from the Annual Population Survey. These are available on pages 13,14 and 19 of the Data Matrix.

Alongside the suite of Labour Market Insight publications, SDS also produces a wide range of reports such as statistics on the Apprenticeship Family and the Annual Participation measure for 16-19 year olds. Further information can be found on the <u>Publications and Statistics</u> section of the SDS corporate website.

For any further information or queries on the RSAs or any of our other products, please contact: **RSA@sds.co.uk** 

We value user feedback on the Regional Skills Assessments.

If you would like to provide feedback on the RSAs please do so here.



Join us to get the latest insight and find out more about Regional Skills Assessments

Argyll and Bute will be covered as part of the Highlands and Islands RSA webinar. Sign up <a href="https://example.com/here">here</a>

2 pm – 3 pm on Monday 13<sup>th</sup> November

You can also sign up for our webinars covering other <u>regions</u> and key <u>sectors</u> in Scotland.

#### The Context for Scotland's Labour Market

Within the last 10 years, the economy has faced disruption due to events such as the pandemic, Brexit, the war in Ukraine, and the cost of living crisis. In addition to these events, megatrends around demography, technology, and the environment have continued to shape Scotland's economy and labour market.

This section provides an overview of five key drivers of the Scottish labour market, highlighting that an agile and responsive skills system is vital to respond to the challenges and opportunities that exist in the economy, to support and attract inward investment, to increase productivity and to tackle inequality and deprivation.



#### The Economy

Scotland and the UK have been hard hit by rising inflation, tight monetary policy, and subdued economic performance. The impact of the war on Ukraine, increased energy prices, and a tight labour market have resulted in inflation reaching a 40-year high in 2022. At the time of writing, inflation has started to fall, but at a slower pace than previously anticipated. By the end of 2023, the Bank of England expect inflation to be 4.9%, falling to within the 2% target by Q2 of 2025.1

Interest rates have increased to combat rising inflation, and rates are likely to remain higher for longer than expected as inflation proves challenging to address. This has weighed on economic growth and the outlook for Scotland and the UK remains uncertain, with downside risks.

Forecasts predict Scotland<sup>2</sup> and the UK<sup>3</sup> will see weak economic growth between 2023 and 2026.3 International growth is also expected to be weak by historical standards, with global growth of 3% forecast for both 2023 and 2024.4 However, the success of Scotland's economy is not solely based on GDP. There has been growing commentary on the need to evaluate the economy on measures other than GDP growth, such as how the economy serves society and sustains the environment. The Scottish Government's National Strategy for Economic Transformation (NSET) noted a commitment to a 'Wellbeing Economy' - 'a society that is thriving across economic, social and environmental dimensions'.5

#### **Skills Shortages and Skills Gaps**



The Employer Skills Survey 2022 (ESS) provides insight on skills supply, skills gaps and training across Scotland and the UK. The published findings are timely; however, they do not capture the very recent cooling of the labour market that has taken place during 2023. The ESS shows:

- Supply challenges have worsened across Scotland and the UK, and vacancies have become harder to fill.
- There has been a sizeable rise in skills shortages, 10% of establishments in Scotland reported a Skills Shortage Vacancy (up from 6% in 2017).
- Skills gaps have decreased slightly in Scotland, 15% of establishments reported a skills gap (-1 pp) while 4.8% of employees in Scotland were not fully proficient, which was the lowest level recorded.
- Training activity has decreased across Scotland, access to training offered by employers was at the lowest recorded level since the survey began in 2011.



### Technology and Automation

Technology and automation have been major disruptors and drivers of the Scottish labour market and economy over the past few decades. Ongoing advances and technological change are expected to continue to have a great impact on the global economy, particularly with the prominence of Artificial Intelligence <sup>6</sup> This will shape consumer behaviour, modify commercial models, and drive innovations in ways of living, working and learning.

While Artificial Intelligence is expected to result in changes to the world of work, many jobs are expected to evolve rather than disappear. However, around a third of jobs may see a large share of their tasks being automated and changed. The technological revolution has highlighted the importance of uniquely human meta-skills around selfmanagement, social intelligence and innovation.8

As well as risks to certain jobs, technology may also create new jobs and enhance existing roles to support smarter and more agile ways of working. However, employers are already reporting digital skills gaps in the workforce.9 The Digital Economy Skills Action Plan aims to address the digital economy skills challenge through upskilling and reskilling, to help realise the potential of Scotland's digital economy. 10

SDS is exploring the potential labour market impact of Automation and Artificial Intelligence through new research. The findings from the research will be published at the beginning of 2024 and will include breakdowns of the risk of automation by gender, income and occupation.

#### The Context for Scotland's Labour Market



#### **Climate Change**

The Climate Emergency has been recognised by governments across the world, with the Scottish Government being one of the first to do so in 2019. Recognising the gravity of the situation, the Scottish Government has set a target to achieve a net zero carbon economy by 2045.<sup>1</sup>

Growing recognition of the importance of protecting the environment will have a significant impact on the labour market. Changes in legislation and consumer behaviour will mean growing demand in some areas and a fall in others. Demand for green jobs (and green skills) is expected to increase rapidly as a result of policy and legislative drivers, and consumer choice.<sup>2</sup>

Scotland's skills requirements for the Climate Emergency are set out in the <u>Climate Emergency Skills Action Plan</u>. It outlined the need for action to ensure that current and future skills investment in support of net zero is strongly evidence based.<sup>3</sup>

The CESAP Pathfinder is a direct response to this, led by Skills Development Scotland (SDS) in collaboration with the Scottish Funding Council (SFC) and forms part of the Shared Outcomes Framework. The CESAP Pathfinder advances the evidence base used to identify current and future skills demand, establishes a baseline of green skills provision and identifies nine opportunities for action needed across the skills system. A suite of reports to share insights, intelligence and lessons learned is due to be published in Autumn 2023.



### **Demographic Change**

Scotland's population is ageing. By 2045, the number of people of pensionable age in Scotland is expected to increase, while the working-age population is projected to decline, and migration is expected to be the only source of population gain in Scotland.<sup>4</sup> Demographic change could contribute to a tighter labour market in the future, and increase pressure on the demand for public services and the funds available from tax and National Insurance to provide them.

Whilst it was initially thought that Brexit would lead to falling levels of migration, the Office for National Statistics estimated that net migration to the UK hit a record high in 2022. Migration has been driven by non-EU citizens, while more EU citizens left than arrived in the UK. Migration from outside of the EU has been driven by a number of factors, including humanitarian schemes such as those available to Ukrainians; higher levels of migration for study; and people coming to the UK for work. Changes to migration policy and the UK's points-based migration system could further impact migration flows.

With populations ageing, the global economy is likely to see more people working for longer due to increases in the state pension age.<sup>6</sup> Advances in medicine and technological innovations are expected to enhance the health of the older population, which in turn will likely change working habits and preferences. As a result, some targeted upskilling and reskilling may be required to enhance older workers' experience and knowledge to enable the transition into new and growing careers.<sup>7</sup>



#### Scotland's Census 2022 8

Scotland's population was estimated to be 5,436,600 in March 2022, which marks the highest population ever recorded by Scotland's Census. The Scotlish population increased by 2.7% since the previous census. This growth rate was slower than the period between 2001 – 2011, when the population grew by 4.6%.

Although Scotland's population increased over the past ten years, this growth was largely driven by migration, as the number of deaths exceeded the number of births.

Without migration, Scotland's population would have declined by around 49,800.

The proportion of females (51.4%) and males (48.6%) in Scotland has remained relatively unchanged compared to the previous census in 2011 (51.5% and 48.5% respectively). However, there are now more older people in Scotland than ever before. The number of people aged 65 and over increased by 22.5% between 2011 and 2021, while the population aged 0-14 and 15-64 decreased by 2.5% and 1.1% respectively.

The population in Argyll and Bute decreased by 2.4% between 2011 and 2022. Compared with other local authorities in Scotland, Argyll and Bute had the highest proportion of people aged 65 and above at 27.2% compared to a national average of 20.1%.

#### The Context for Scotland's Labour Market and Regional Insight



### **Inclusive Growth and Equality**

Across Scotland, significant economic inequalities exist, especially for disadvantaged groups. For example, more women than men earned less than the Real Living Wage in 2022<sup>1</sup>, the disability employment gap <sup>2</sup> remained high (29.6 percentage points) in 2023, meaning people with a disability are less likely to be employed, and in the same year, the employment rate gap for the ethnic minority population compared with the white population was 9.2 percentage points.<sup>3</sup>

The Scottish Government's commitment to fairness and greater equality is reiterated in the National Strategy for Economic Transformation (NSET). One of the strategy's key ambitions is creating a fairer society – 'Ensuring that work pays for everyone through better wages and fair work, reducing poverty and improving life chances'.<sup>4</sup>

A 'Fairer and More Equal Society' is also one of the five programmes of action outlined in the NSET. This programme of action looks to 'reorient our economy towards wellbeing and fair work' with key aims including higher rates of employment and wage growth, and reducing poverty.<sup>5</sup>

The Scottish Government's targets are set against the challenging backdrop of the cost of living crisis and the pandemic, affecting groups already impacted by inequality the most: low-income households, young people, disabled people, and people from ethnic minority backgrounds.<sup>6</sup> Research from the Joseph Rowntree Foundation found that eight in ten single parents, large families and low-income households in Scotland had to go without one or more essentials (such as food or heating) in spring 2023.<sup>7</sup>



#### Regional Insight<sup>8</sup>

Argyll and Bute Council's Community Planning
Partnership developed a distinct multi-agency Economic
Development Strategy which is being refreshed this
year. It is based on the principle that "Argyll and Bute's
economic success is based on a growing population"
and recognises that skills are a key contributor to the
economy. For employability, the Argyll and Bute
Employability Partnership Delivery Plan was updated in
July 2023 and provided local strategic direction and a
strong collaborative partnership approach to the
delivery of the Scottish Government's No One Left
Behind Employability agenda across Argyll and Bute.

Partners have a shared understanding of key opportunity areas in sectors including the Energy, Blue Economy, Food and Drink, Tourism, Space and Aerospace, Creative Industries and Education sectors. For example, ScotWind offshore wind leasing by Crown Estate Scotland is a welcome opportunity that will lead to significant job creation locally. Growing investment and innovation in the Energy sector should result in increased demand for labour and skills, and increased demand for adapted and new skills at all levels.

The UK and Scottish governments have committed to funding the Argyll and Bute Rural Growth Deal which will secure and generate employment and in the longer term see significant expansion and improvement of skills, training education and research infrastructure, aligned to the region's economic strengths. Investments focus on:

- Connecting high-value business sectors with national and international business markets;
- attracting additional skills, residents, visitors, and businesses; and
- growing benefit from our fantastic natural assets.

Other economic opportunities in Argyll and Bute include: 9

- A world-leading marine research, education and industry cluster near Oban;
- Increasing assets in community ownership including land, housing, business units and tourism infrastructure:
- Key sectors in Tourism and Food and Drink with world renowned distilleries and Oban the "Seafood capital of Scotland";
- · A repopulation pilot area; and
- Strong Renewables sector including onshore wind and pumped hydro.

The forecasts used in this Regional Skills Assessment are policy and investment-neutral. This means the figures present a baseline outlook that takes into account historical trends and external economic conditions, but the figures do not reflect investment or policy that is unconfirmed or at the development stage. The forecasts should be used in conjunction with other sources, and readers are encouraged to overlay the figures with their own local knowledge.

#### Economic Performance<sup>1</sup>



Argyll and Bute forecast GVA in 2023: £2,027m

Argyll and Bute generates 1.4% of Scotland's output. This share of GVA ranks the region in the bottom quartile of RSA regions for GVA contribution to the Scottish economy.

The highest value industries in 2023 were forecast to be:

Real Estate Activities *	£301m

Ш	Public Administration and Defence	£293m







Mid-term forecast average annual growth (2023-2026)

**Argyll and Bute: 1.7%** 

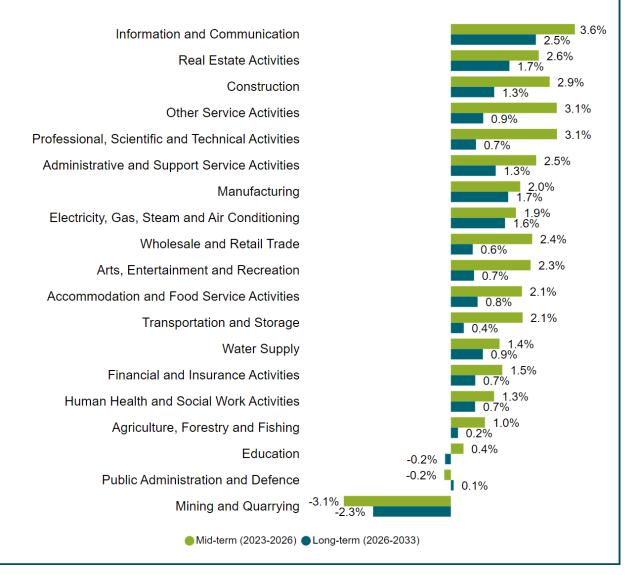
Scotland: 1.7%

Long-term forecast average annual growth (2026-2033)

**Argyll and Bute: 0.9%** 

Scotland: 1.1%

## Forecast Average Annual GVA Change by Industry (%), Argyll and Bute Growth Deal





#### Productivity<sup>1</sup>

In this report, we have used Oxford Economics' measure of productivity, which is calculated by dividing total regional GVA by total regional employment (measured by jobs). Please note, there are different ways of calculating productivity, and the pandemic has created new challenges in how productivity is accurately measured. Caution is needed when interpreting productivity data presented in this report, and it must be considered in the context of other data and insight.

Productivity in **Argyll and Bute** was forecast to be **£41,900** in 2023. In comparison, the Scottish average was forecast to be £52,600.



#### **Mid-term Productivity**

From 2023 and 2026, productivity in Argyll and Bute is forecast to grow by 1.0% on average each year. Over the same period, the Scottish growth rate is forecast to be 1.0%.

**Argyll and Bute** forecast productivity in 2026: £43,100

Scotland forecast productivity in 2026: £54,100



#### **Long-term Productivity**

From 2026 and 2033, productivity in Argyll and Bute is forecast to grow by 1.1% on average each year. Over the same period, the Scottish growth rate is forecast to be 1.0%.

Argyll and Bute forecast productivity in 2033: £46,500

Scotland forecast productivity in 2033: £58,200

#### **Productivity (2023)**





#### Regional Employment<sup>1</sup>



This accounts for 1.1% of Scottish employment.

Over the last 10 years (2013-2023) employment in the region **declined** by **-5.8%** (**-1,800** people). In comparison, employment in Scotland increased by 4.0%.



## Workforce Size 2026: 30,800 people

The workforce is forecast to **grow** by **3.2%** or **1,000** people between 2023 and 2026.

Compared to a Scotland-wide increase of **2.2%** or **57,000** people.

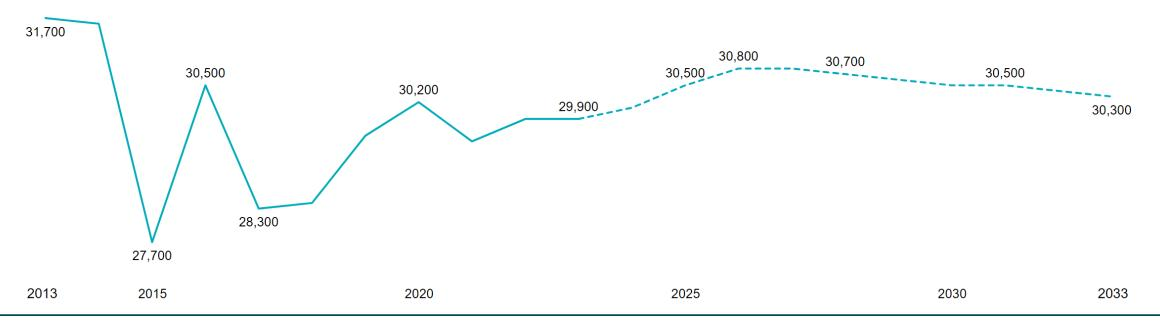


## Workforce Size 2033: 30,300 people

The workforce is forecast to **decline** by **-1.7%** or **-500** people between 2026 and 2033.

Compared to a Scotland-wide increase of **0.9%** or **22,700** people.

#### Employment and forecast employment (2013-2033) (people), Argyll and Bute Growth Deal





#### **Employment by Industry**<sup>1</sup>

Largest employing industries in 2023 (people):



Public Administration and Defence 6.300



Human Health and Social Work Activities 3.600



Wholesale and Retail Trade

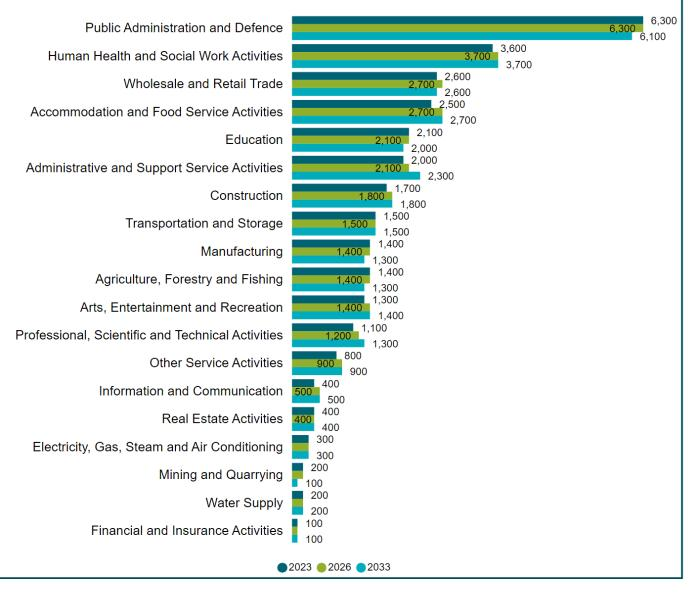
2,600

Between 2023 and 2026, employment in the region is forecast to grow, however industries will have varying performance. The greatest employment growth is forecast in Administrative and Support Service Activities, with 200 more people by 2026. While Education is forecast to have the greatest employment contraction (less than 50 people) in the mid-term.

Between 2026 and 2033, employment in the region is forecast to decline. The greatest employment growth is forecast in Administrative and Support Service Activities, with 100 more people by 2033. While Public Administration and Defence is forecast to have the greatest employment contraction (-200 people) in the long-term.

Figures may not sum due to rounding.

#### **Employment by Industry, Argyll and Bute Growth Deal**





#### **Employment by Occupation**<sup>1</sup>

Largest employing occupation groups in 2023 (people):



**Caring Personal Service Occupations 2,500** 



**Elementary Occupations: Clerical and Services 2.500** 



**Corporate Managers** 

1,800

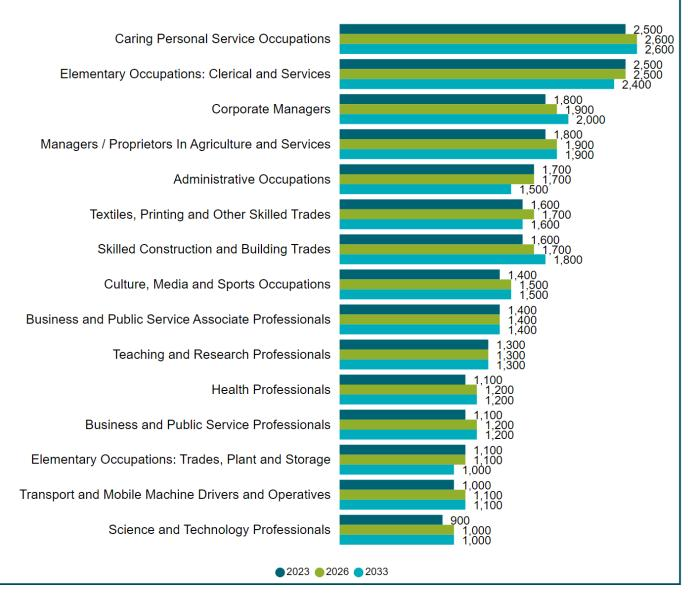
Between 2023 and 2026, the greatest growth is forecast to be in Managers / Proprietors In Agriculture and Services (100 people). While Administrative Occupations is likely to experience the greatest contraction (less than 50 people).

Between 2026 and 2033, the greatest growth is forecast to be in Corporate Managers (100 people). While Administrative Occupations is likely to experience the greatest contraction (-100 people).

In 2023, 41.8% of employed people in the region were in 'higher-level' occupations, which was a lower percentage of the workforce than Scotland (47.9%). 'Mid-level' occupations accounted for 35.3% of the workforce, which was a higher percentage of the workforce than Scotland (28.8%). Around 22.9% of people were employed in 'lower-level' occupations, which was a lower percentage of the workforce than Scotland (23.3%).

Figures may not sum due to rounding.

#### **Employment by Top 15 Occupations, Argyll and Bute Growth Deal**





#### Job Postings in Argyll and Bute<sup>1</sup>

Online job postings data provides a useful barometer for the health of the jobs market. It is important to note that the data does not capture all activity, so it should be considered as an estimate only.

In 2021, the number of job postings recovered from the pandemic and surpassed pre-pandemic levels. Postings peaked in 2022 at 6,200 and numbers for the first six months of 2023 indicate a sustained demand for workers in the region.

Job postings in Argyll and Bute accounted for 1.0% of Scotland's total job postings between January and June 2023.

## Job postings 2019 – 2023 and share of Scotland's total, Argyll and Bute



Between January and June 2023, there were **3,400 job postings** in **Argyll and Bute,** of which:

#### The locations with the most jobs advertised were:



Helensburgh 900 postings



Oban 700 postings



Dunoon 400 postings

#### The commonly requested skills and knowledge were:



**Communications** 



Management

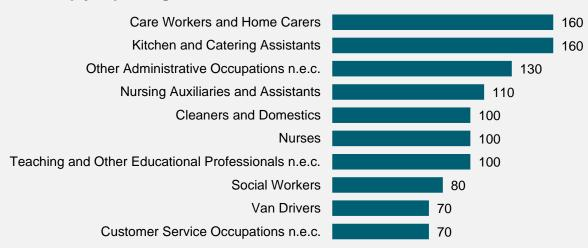


**Customer Service** 



**Teaching** 

#### The top job postings were:



#### Future Demand in the Mid-Term (2023-2026)1

Oxford Economics' forecasts should be used as guidance only on the overall trends based on current evidence - rather than definitive numbers. There are still a wide range of factors which may impact on the labour market. It is important to note that the forecasts do not account for national or regional activities, initiatives or investments such as those mentioned on page five, which are likely to influence the outlook presented. Users of the RSAs are encouraged to overlay the forecasts with their local knowledge.

In Argyll and Bute, the labour market forecast for the mid-term (2023-2026) suggests employment is expected to grow, and there could be opportunities created as a result of the need to replace workers leaving the labour market due to retirement and other reasons.

The mid-term forecast suggests there could be a total requirement for **3,100** people in **Argyll and Bute**. Between 2023 and 2026, replacement demand could create the need for **2,100** people, while **positive** expansion demand is forecast to result in **1,000** additional workers.

In **Scotland**, there could be a total requirement for **335,600** people in the mid-term. Between 2023 and 2026, replacement demand could create the need for **278,600** people, while **positive** expansion demand is forecast to result in **57,000** additional workers.

Figures may not sum due to rounding.











#### **Expansion Demand**

the number of people required as a result of economic growth or contraction.

#### **Replacement Demand**

the number of people required to replace workers leaving the labour market (i.e. retirement, move away, or change jobs). **Total Requirement** 

made up of expansion demand and replacement demand to show the total number of people required.

Argyll and Bute: 1,000 people Argyll and Bute: 2,100 people Argyll and Bute: 3,100 people

Scotland: 57,000 people Scotland: 278,600 people Scotland: 335,600 people

The total requirement by qualifications for **Argyll and Bute**:

SCQF 11-12	SCQF 7-10	SCQF 6	SCQF 5	SCQF 1-4	No qualifications
200	1,500	400	600	200	200
7%	49%	13%	19%	6%	6%

The total requirement by qualifications for **Scotland**:

SCQF 11-12	SCQF 7-10	SCQF 6	SCQF 5	SCQF 1-4	No qualifications
26,600	165,200	43,100	66,700	11,800	22,200
8%	49%	13%	20%	4%	7%



#### Future Demand in the Mid-Term (2023-2026) by Industry<sup>1</sup>

By industry, the greatest number of people are forecast to be required in:



Public Administration and Defence 500

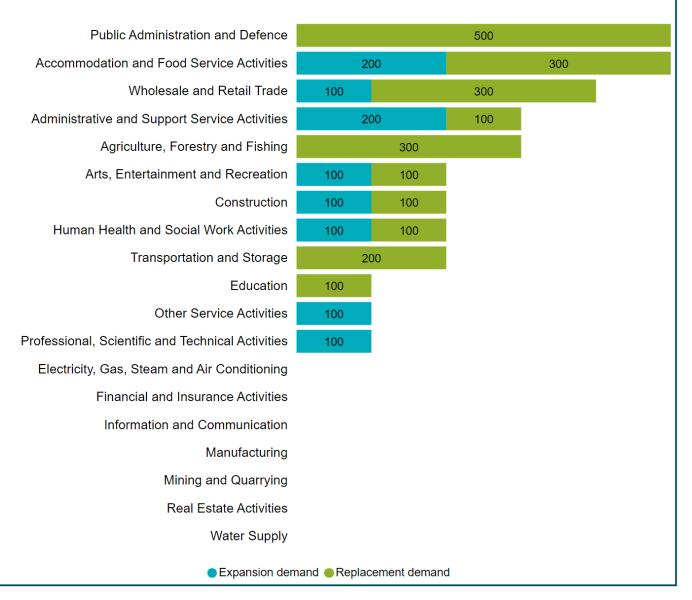


Accommodation and Food Service Activities
400



Headline figures for each industry do not show how the composition of the industry is changing. Within industries there are changes to operating practices and consumer behaviours driven by automation, digitalisation and the transition to net zero. These shifts are not captured in the aggregated groups. We would encourage readers to bear this in mind when interpreting the data. For further sectoral evidence, please see our Sectoral Skills Assessments.

#### Forecast Total Requirement by Industry (2023-2026), Argyll and Bute Growth Deal





#### Future Demand in the Mid-Term (2023-2026) by Occupation<sup>1</sup>

By occupation, the greatest number of people are forecast to be required in:



**Elementary Occupations: Clerical and Services**400



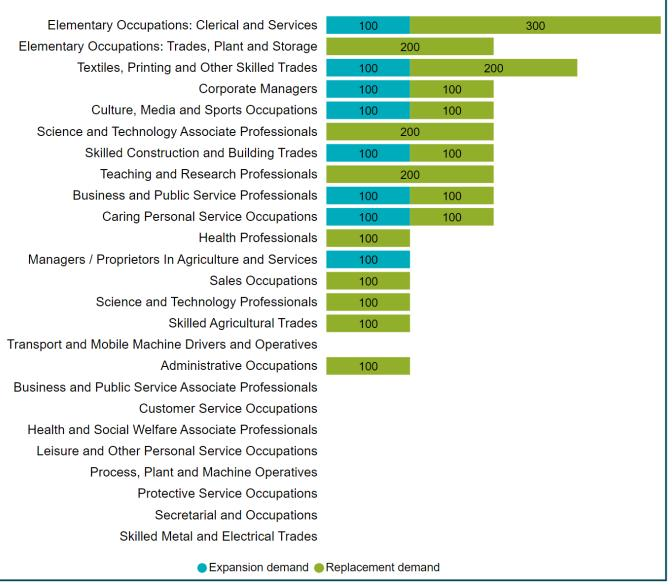
Elementary Occupations: Trades, Plant and Storage 300



**Textiles, Printing and Other Skilled Trades** 300

As mentioned, there is forecast to be a total requirement for 3,100 people in the region over the mid-term. 'Higher-level' occupations are forecast to account for 44.1% of this total requirement, followed by 27.2% in 'mid-level' occupations and 28.7% in 'lower-level' occupations. Across Scotland, 50.1% of total requirement will be in 'higher-level' occupations, 23.2% in 'mid-level' occupations and 26.7% in 'lower-level' occupations.

#### Forecast Total Requirement by Occupation (2023-2026), Argyll and Bute Growth Deal





#### Future Demand in the Long-Term (2026-2033)<sup>1</sup>

The long-term forecast is more changeable than the mid-term forecasts and could be influenced by a range of factors. It is important to note that the forecasts do not account for national or regional activities, initiatives or investments such as those mentioned on page five, which are likely to influence the long-term outlook presented. Oxford Economics' forecasts should be used as guidance on overall trends based on current evidence - rather than definitive numbers.

In Argyll and Bute, the labour market forecast for the long-term (2026-2033) suggests there could be a demand for people a result of the need to replace workers leaving the labour market due to retirement and other reasons, while overall employment is expected to decline.

Forecasts for the long-term suggest there could be a total requirement for **5,300** people in **Argyll and Bute**. Between 2026 and 2033, replacement demand could create the need for **5,900** people, while expansion demand is forecast to result in **-500** workers.

In **Scotland**, there could be a total requirement for **729,900** people in the long-term. Between 2026 and 2033, replacement demand could create the need for **707,200** people, while **positive** expansion demand is forecast to result in **22,700 additional** workers.

Figures may not sum due to rounding.











#### **Expansion Demand**

the number of people required as a result of economic growth or contraction.

#### **Replacement Demand**

the number of people required to replace workers leaving the labour market (i.e. retirement, move away, or change jobs). **Total Requirement** 

made up of expansion demand and replacement demand to show the total number of people required.

Argyll and Bute: 5,300 people

Scotland: 729,900 people

Argyll and Bute: -500 people Argyll and Bute: 5,900 people

Scotland: 22,700 people

Scotland: 707,200 people

The total requirement by qualifications for **Argyll and Bute**:

SCQF 11-12	SCQF 7-10	SCQF 6	SCQF 5	SCQF 1-4	No qualifications
300	2,800	600	1,200	100	400
5%	53%	11%	22%	2%	7%

The total requirement by qualifications for **Scotland**:

SCQF 11-12	SCQF 7-10	SCQF 6	SCQF 5	SCQF 1-4	No qualifications
52,700	365,600	91,700	157,700	14,300	47,900
7%	50%	13%	22%	2%	7%



#### Future Demand in the Long-Term (2026-2033) by Industry<sup>1</sup>

By industry, the greatest number of people are forecast to be required in:



Public Administration and Defence 1,000

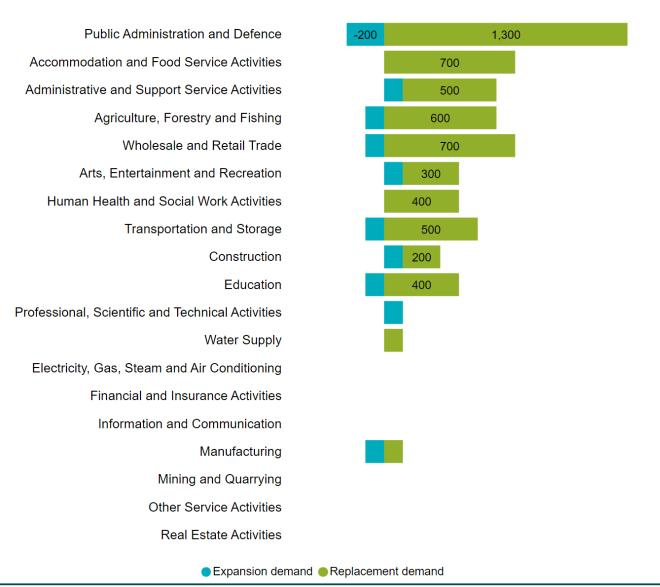


Accommodation and Food Service Activities 700



The mid-term forecast analysis indicated that some industries are experiencing a shift in their operational practices, and this trend is expected to continue in the long term.

#### Forecast Total Requirement by Industry (2026-2033), Argyll and Bute Growth Deal





#### Future Demand in the Long-Term (2026-2033) by Occupation<sup>1</sup>

By occupation, the greatest number of people are forecast to be required in:



**Elementary Occupations: Clerical and Services** 700



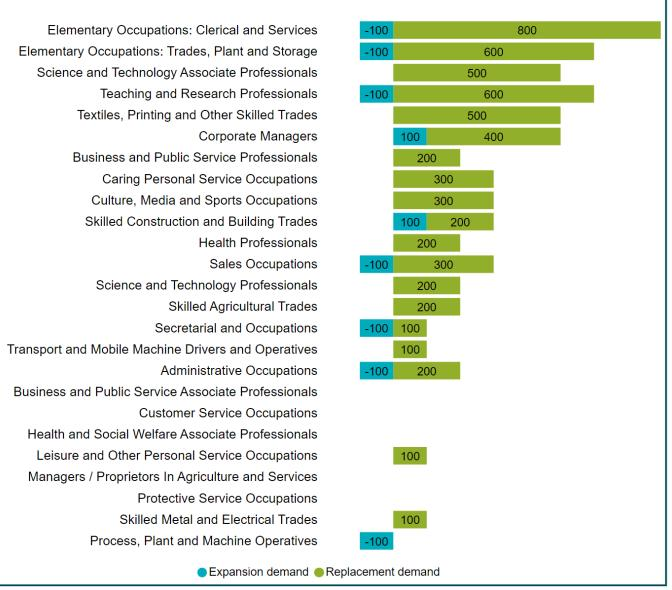
Elementary Occupations: Trades, Plant and Storage 500



Teaching and Research Professionals

There is forecast to be a total requirement for 5,300 people in the region over the long-term. 'Higher-level' occupations are forecast to account for 46.1% of this total requirement, followed by 26.8% in 'mid-level' occupations and 27.1% in 'lower-level' occupations. Across Scotland, 51.9% of total requirement will be in 'higher-level' occupations, 23.9% in 'mid-level' occupations and 24.2% in 'lower-level' occupations.

#### Forecast Total Requirement by Occupation (2026-2033), Argyll and Bute Growth Deal





References				
Page 2	RSA Technical Note (2023)     Office for National Statistics UK Standard Industrial Classification (SIC) Hierarchy. Available online at: <a href="https://bit.ly/3eMy1V9">https://bit.ly/3eMy1V9</a> Office for National Statistics UK Standard Occupational Classification (SOC) Hierarchy. Available online at: <a href="https://bit.ly/3F3xQQ0">https://bit.ly/3F3xQQ0</a>			
Page 3	1. Bank of England (2023). Monetary Policy Report – August 2023. Available online at: <a "="" href="https://www.bankofengland.co.uk/monetary-policy-report/2023/august-2023/2.23/2.23/2.23/2.23/2.23/2.23/2.23/&lt;/th&gt;&lt;/tr&gt;&lt;tr&gt;&lt;td&gt;Page 4&lt;/td&gt;&lt;td&gt;1. Scottish Government (2021) Energy strategy: position statement available online at: &lt;a href=" https:="" publications="" scotlands-energy-strategy-position-statement="" www.gov.scot="">https://www.gov.scot/publications/scotlands-energy-strategy-position-statement/</a> 2. International Labour Office (2019). Skills for a Greener Future: a global view. Available online at: <a href="https://www.ilo.org/skills/pubs/WCMS_732214/langen/index.html">https://www.ilo.org/skills/pubs/WCMS_732214/langen/index.html</a> 3. SDS (2020). Climate Emergency Skills Action Plan. Available online: <a href="https://www.skillsdevelopmentscotland.co.uk/media/47336/climate-emergency-skills-action-plan-2020-2025.pdf">https://www.skillsdevelopmentscotland.co.uk/media/47336/climate-emergency-skills-action-plan-2020-2025.pdf</a> 4. National Records of Scotland (2023). Population Projections of Scotland (2020-based). Available online at: <a href="https://www.bttps://www.ptm.com/skills/pubs/wcm.https://www.ptm.com/skills/pubs/wcm.https://www.ptm.com/skills/pubs/wcm.html">https://www.ptm.com/skills/pubs/wcm.https://www.ptm.com/skills/pubs/wcm.html</a> 5. Office for National Statistics (2023). Long-term international migration, provisional: year ending December 2022. Available online at: <a href="https://www.ptm.com/skills/pubs/wcm.https://www.ptm.com/skills/pubs/wcm.https://www.ptm.com/skills/pubs/wcm.https://www.ptm.com/skills/pubs/wcm.https://www.ptm.com/gx/en/services/people-organisation/publications/workforce-of-the-future.html&lt;/a&gt; 6. OECD (2018). Workforce of the Future – the competing forces shaping 2030. Available online at: &lt;a href=" https:="" pubs="" skills="" td="" wcm.https:="" www.ptm.com="" www.ptm.com<=""></a>			
Page 5	<ol> <li>Scottish Government (2022). Annual Survey of Hours and Earnings: 2022. Available online at: <a href="http://bitly.ws/PEn7">http://bitly.ws/PEn7</a></li> <li>The difference between the employment rates of Equality Act disabled and not Equality Act disabled people. Annual Population Survey, accessed via NOMIS September 2023.</li> <li>Annual Population Survey, accessed via NOMIS September 2023.</li> <li>Scottish Government (2022). Scotland's National Strategy for Economic Transformation. Available online at: <a href="https://bitly.ws/TuMb">https://bitly.ws/TuMb</a></li> <li>Scottish Government (2022). Scotland's National Strategy for Economic Transformation. Available online at: <a href="https://bitly.ws/TuMb">https://bitly.ws/TuMb</a></li> <li>Scottish Government (2020) Impacts of Covid 19 on Equality in Scotland. Available online here: <a href="https://www.gov.scot/publications/the-impacts-of-covid-19-on-equality-in-scotland/">https://www.gov.scot/publications/the-impacts-of-covid-19-on-equality-in-scotland/</a></li> <li>Joseph Rowntree Foundation (May 2023). 10 cold, hard facts. Available online: <a href="https://bitly.ws/Tuys">https://www.gov.scot/publications/the-impacts-of-covid-19-on-equality-in-scotland/</a></li> <li>Skills Development Scotland, Skills Planning and Sector Development Directorate. Insight from Regional Skills Planning Leads.</li> <li>Highlands &amp; Islands Enterprise (2023). Highlands and Islands Enterprise Strategy 2023-2028. Available online at: <a href="https://www.hie.co.uk/media/ukkmmaib/hie-strategy-2023-28-final.pdf">https://www.hie.co.uk/media/ukkmmaib/hie-strategy-2023-28-final.pdf</a></li> </ol>			
Pages 6 -10	1. SDS (2023). Oxford Economics Forecasts			
Page 11	1. Lightcast, August 2023			
Pages 12-17	1. SDS (2023). Oxford Economics Forecasts			



For further information or queries on the RSAs or any of our other products, please contact: RSA@sds.co.uk